

# **REQUEST FOR PROPOSAL (RFP)**

FOR

# DEVELOPMENT AND SALE OF LUXURY BUILDING IN HULHUMALÉ

PROPOSAL REFERENCE NUMBER: HDC(161)-REM/IU/2023/382 ANNOUNCEMENT DATE: 16<sup>th</sup> July 2023 PROPOSAL SUBMISSION DEADLINE: 17<sup>th</sup> August 2023

# TABLE OF CONTENTS

SECT	ION I. INSTRUCTIONS TO PROPONENTS (ITP)	. 2
SECT	ION II. RFP DATA SHEET	14
SECT	ON III. LESSOR'S REQUIREMENTS	17
1.	SCOPE OF WORKS	17
2.	LAND STATUS	17
3.	LAND PRICE & PROJECT COST ESTIMATED BY LESSOR	17
4.	Acquisition Fee	18
5.	Commercial / Office Space	18
6.	PRODUCT DETAILS	18
SECTI	ON IV. QUALIFICATION AND EVALUATION CRITERIA	20
1.	QUALIFICATION CRITERIA	20
2.	EVALUATION CRITERIA	22
SECTI	ON V. BUSINESS PROPOSAL REQUIREMENT 2	23
1.	BID SECURITY AS IN FORM 01	!3
2.	LETTER OF PROPOSAL AS IN FORM 02	:3
3.	BANK GUARANTEE AS IN FORM 10 2	3
4.	LEGAL DOCUMENTS:	3
5.	FINANCIAL DOCUMENTS 2	3
6.	EXPERIENCE 2	5
7.	Proposal Checklist	5
SECTIO	ON VI. CONTRACT TERMS	9
SECTIO	ON VII. DRAWINGS AND GUIDELINES	8





# SECTION I. INSTRUCTIONS TO PROPONENTS (ITP)

	A. GENERAL				
		1.1	The Lessor; HOUSING DEVELOPMENT CORPORATION LIMITED an incorporated limited liability company operating under the registration number C793/2008 and having its registered office at HDC Building, 3rd Floor, Hulhumalé Republic of Maldives (hereinafter called and referred to as "the Lessor",) issues this Request for Proposal (RFP). The name of the Project and Proposal Reference Number of this RFP is <b>provided in the RFP Data Sheet.</b>		
1.	Scope of Proposal	1.2	Throughout this RFP Documents: (a) the term "in writing" means communicated in written form and delivered against receipt; (b) except where the context requires otherwise, words indicating the singular also include the plural and words indicating the plural also include the singular; and (c) "day" means calendar day.		
2.	Corrupt and Fraudulent Practices	2.1	<ul> <li>It is a requirement of the Lessor that proponents, developers, contractors and their agents (whether declared or not), subcontractors, sub-consultants, service providers or suppliers, and any personnel thereof, observe the highest standard of ethics during RFP process and execution of Works. In pursuance of this policy, the Lessor:</li> <li>(a) defines, for the purposes of this provision, the terms set forth below as follows:</li> <li>(i) "Corrupt practice" means the offering, giving, receiving, or soliciting of anything of value to influence the action of a public official in the procurement process or in contract execution; and</li> <li>(ii) "Fraudulent practice" means a misrepresentation of facts in order to influence a procurement process or the execution of a contract to the detriment of Lessor, and includes collusive practice among Proponent (prior to or after Proposal submission) designed to establish Proposal prices at artificial noncompetitive levels and to deprive Lessor of the benefits of free and open competition.</li> </ul>		
			(b) will reject a proposal for award if it determines that the proponent recommended for award, or any of its personnel, or its agents, or its sub-consultants, sub-contractors, service providers, suppliers		

# urbanco



lan

2

		<ul> <li>and/or their employees, has, directly or indirectly, engaged in corrupt or fraudulent practices in competing for the contract in question.</li> <li>(c) will sanction a firm or individual, at any time including declaring such firm or individual ineligible, either indefinitely or for a stated period of time: to be awarded a contract from Lessor.</li> <li>(d) will terminate the contract after having given fourteen (14) days' notices to the Proponent.</li> </ul>
	3.1	A Proponent must be a registered business (sole trader, partnership or limited liability company) – subject to ITP 3.2 and ITP 3.3.
	3.2	<b>Unless otherwise specified in the RFP data sheet,</b> in case a Joint Venture (JV) is proposed by Proponent(s) the minimum percentage of equity share proportion of local partner(s) in a JV shall not apply.
		A Proponent shall not have a conflict of interest. Any Proponent found to have a conflict of interest shall be disqualified. A Proponent may be considered to have a conflict of interest for the purpose of this RFP process, if the Proponent: (a) directly or indirectly controls, is controlled by or is under
		<ul><li>common control with another Proponent; or</li><li>(b) receives or has received any direct or indirect subsidy from another Proponent; or</li></ul>
3. Eligible Proponents	3.3	(c) has a relationship with another Proponent, directly or through common third parties such as shareholders, and external financiers excluding financial institutions who fund for the project for more than one Proponent, that puts it in a position to influence the proposal of another Proponent, or influence the decisions of the Lessor regarding the RFP process. This clause will be only applicable if Proponent has relationship with another Proponent submitting proposal for the same lot and in case of different lots, this clause will not be applicable; or
		(d) Proponents with common shareholders submit proposals for the same lot, proposal submitted by the both parties for the lot shall be disqualified.
	3.4	A Proponent shall not be under suspension from proposal submission by the Lessor.
	3.5	A Proponent shall provide such evidence of eligibility satisfactory to the Lessor, as the Lessor shall reasonably request.

urbanco



3

Ques

	3.6	Employees of Urbanco shall not be eligible to submit any proposals under this RFP.
	3.7	If a proponent has a relation with an employee within Urbanco, that is in a position to influence the proposal of the proponent, or influence the decisions of the Lessor regarding the RFP process, the proponent shall declare the relationship as per the Declaration Form in Section V. In case where the Proponent has not declared such information and any such information is revealed/identified at any stage of this RFP
		Process, Lessor has the right to disqualify the submitted proposal.
		B. CONTENTS OF RFP DOCUMENTS
<ol> <li>Sections of RFP Documents</li> </ol>	4.1	<ul> <li>The RFP Documents include all the Sections specified below, and should be read in conjunction with any Addenda issued in accordance with ITP 6.</li> <li>Section I. Instructions to Proponents (ITP)</li> <li>Section II. RFP Data Sheet</li> <li>Section III. Lessor's Requirements</li> <li>Section IV. Qualification and Evaluation Criteria</li> <li>Section V. Business Proposal Requirement</li> <li>Section VI. Contract Terms</li> <li>Section VII. Drawings and Guidelines</li> </ul>
	4.2	Unless obtained directly from the Lessor, the Lessor is not responsible for the completeness of the RFP Documents, responses to requests for clarification, or Addenda to the RFP Documents in accordance with ITP 6. In case of any contradiction, documents obtained directly by the Lessor shall prevail.
	4.3	The Proponent is expected to examine all instructions, forms, terms, and specifications in the RFP Documents. Failure to furnish all information and documentation required in RFP Documents as per ITP 4.1 may result in rejection of the proposal.
5. Clarification of RFP Documents, Pre- Proposal Meeting	5.1	A Proponent requiring any clarification of the RFP Documents shall contact the Lessor in writing at the Lessor's address <b>specified in the</b> <b>RFP Data Sheet</b> or raise its enquiries during the Pre-Proposal Meeting, if provided for in accordance with ITP 5.2. The Lessor will respond in writing to any request for clarification, provided that such request is received no later than the enquiry deadline <b>specified in the RFP Data</b> <b>Sheet</b> . The Lessor shall promptly publish its response at the web page <b>specified in the RFP Data Sheet.</b> Should the clarification result in



			changes to the essential elements of the RFP Documents, the Lessor shall amend the RFP Documents following the procedure under ITP 6 and ITP 18.2.
		5.2	If so, <b>specified in the RFP Data Sheet</b> , the Proponent's designated representative is invited to attend a pre-proposal meeting. The purpose of the meeting will be to provide information about the project, proposal procedures, clarify issues and to answer questions on any matter that may be raised at that stage.
		5.3	Minutes of the pre-proposal meeting, if applicable, including the text of the questions asked by Proponents, without identifying the source, and the responses given, together with any responses prepared after the meeting, will be published promptly in webpage in accordance to ITP 5.1. Any modification to the RFP Documents that may become necessary as a result of the pre-proposal meeting shall be made by the Lessor exclusively through the issue of an Addendum pursuant to ITP 6 and not through the minutes of the pre-proposal meeting. Nonattendance at the pre-proposal meeting will not be a cause for disqualification of a Bidder.
		6.1	At any time prior to the deadline for submission of proposal, the Lessor may amend the RFP Documents by issuing addenda.
6.	Amendment of RFP Documents	6.2	Any addendum issued shall be part of the RFP Documents and shall promptly publish the addendum on the Lessor's web page in accordance with ITP 5.1.
		6.3	To give Proponents reasonable time in which to take an addendum into account in preparing their proposal, the Lessor should extend the deadline for the submission of proposal, pursuant to ITP 18.2.
		1	C. PREPARATIONS OF PROPOSALS
7.	Cost of Proposal	7.1	The Proponent shall bear all costs associated with the preparation and submission of its proposal, and the Lessor shall not be responsible or liable for those costs, regardless of the conduct or outcome of the RFP Process.

Ú UIDANCO HOUSING DEVELOPMENT CORPORATION C-793/2008

Que

5

8.	Language of Proposal	8.1	The RFP, as well as all correspondence and documents relating to the RFP exchanged by the Proponent and the Lessor, shall be written in the ENGLISH or DHIVEHI language.
			The Proposal shall comprise the following:
٩	Documents Comprising the Proposal		<ul> <li>(a) Bid Security in accordance with ITP 13;</li> <li>(b) Written confirmation authorizing the signatory of the Proposal to commit the Proponent, in accordance with ITP 15.2 and ITP 15.3;</li> </ul>
9.		9.1	<ul> <li>(c) Business Proposal Requirement stipulated in Section V;</li> <li>(d) In the case of a Proposal submitted by a Joint Venture (JV), the JV agreement or letter of intent to enter into JV including but not limited to scope of works to be executed by respective partners and equity share percentage of the respective partners;</li> </ul>
			(e) Any other document required in RFP data sheet.
10.	Letter of Proposal	10.1	The Letter of Proposal shall be prepared using the Form 02 in Section V. The form must be completed without any alterations to the text, and no substitutes shall be accepted. All blank spaces shall be filled in with the information requested.
		10.2	The Proponent shall quote prices conforming to the requirements specified in Section III.
11.	Currencies of Proposal	11.1	The currency(ies) of the proposal are to be quoted in Maldivian Rufiyaa (MVR).
12.	Period of Validity of Proposals	12.1	Proposal shall remain valid for the period <b>specified in the RFP Data</b> <b>Sheet.</b> A proposal valid for a shorter period shall be rejected by the Lessor as non-responsive.
	Bid Security	13.1	The Proponent shall furnish as part of its proposal, a bid security in original form and in the amount and currency <b>specified in the RFP Data Sheet.</b>
13.		13.2	The Bid Security shall be valid for the period <b>specified in the RFP Data Sheet.</b>
		13.3	The Bid Security shall be a demand guarantee in forms of an unconditional guarantee issued by a locally registered Bank or financial institution (such as an insurance, bonding or surety company). The bid security shall be submitted as per Form 01 in Section V.



Ch

	13.4	The Bid Security of a JV shall be in the name of the JV that submits the bid. If the JV has not been legally constituted into a legally enforceable JV at the time of bidding, the bid security shall be in the names of all future members as named in the letter of intent referred to in ITP 3.1 and ITP 9.1
	13.5	Any proposal not accompanied by a substantially responsive bid security shall be rejected by the Lessor as non-responsive.
	13.6	The Bid Security of the successful Proponent shall be returned as promptly as possible once the successful Proponent has signed the Contract.
	13.7	The Bid Security of unsuccessful Proponents shall be returned as promptly as possible upon the successful Proponent's signing the Contract.
	13.8	<ul> <li>The Bid Security may be forfeited or the Bid Securing Declaration Executed:</li> <li>(a) If the proponent withdraws its Proposal during the period of Proposal validity specified by the Proponent in the Letter of Proposal; or</li> <li>(b) If the successful proponent (i) fails or refuses to pay lease deposit, or (ii) fails to execute the terms and conditions of the conditional award of the Lessor.</li> </ul>
	14.1	The Proponent shall furnish as part of its proposal, a bank guarantee in original form and in amount and <b>currency specified in the RFP Data</b> <b>Sheet</b> .
	14.2	The Bank Guarantee shall be valid for the period <b>specified in the RFP Data Sheet</b> .
14. Bank Guarantee	14.3	In case Proponent is submitting proposal for more than 01 (one) lot, Proponent can submit bank guarantee for the lot with the highest Acquisition Fee.
	14.4	The Bank Guarantee shall be a claimed as the acquisition fee payment when the Proponent is awarded with the lot.
	14.5	Bank Guarantee of unsuccessful Proponents will be returned as promptly as possible upon the successful Proponent's signing the Contract.

Ú urbanco HOUSING DEVELOPMENT CORPORATION C-793/2008

2 Our

		14.6	The Bank Guarantee of a JV shall be in the name of the JV that submits the bid. If the JV has not been legally constituted into a legally enforceable JV at the time of bidding, the Bank Guarantee shall be in the names of all future members as named in the letter of intent referred to in ITP 3.1 and ITP 9.1
		14.7	In case the Developer submits Bank Guarantee of value higher than the acquisition fee for the lot, Urbanco will give the option of refund or deduction from land cost.
		14.8	Any proposal not accompanied by a substantially responsive Bank Guarantee shall be rejected by the Lessor as non-responsive.
T		15.1	The Proponent shall submit one original of the documents comprising the proposal as described in ITP 9.1.
dSigning	15. Format and s of Proposal	15.2	The original and all copies of the proposal shall be typed or written in indelible ink and shall be signed by a person duly authorized to sign on behalf of the Proponent. This authorization shall consist of a written confirmation of a Power of Attorney to sign on behalf of the Proponent. The name and position held by each person signing the authorization must be typed or printed below the signature. All pages of the proposal where entries or amendments have been made shall be signed or initialed by the person signing the proposal.
1!		15.3	In case the Proponent is a JV, the Proposal shall be signed by an authorized representative of the JV on behalf of the JV, and so as to be legally binding on all the members as evidenced by a power of attorney signed by their legally authorized representatives.
15		15.4	Any inter-lineation, erasures, or overwriting shall be valid only if they are signed or initialed by the person signing the proposal.
D.		•	SUBMISSION AND OPENING OF PROPOSALS
16	16. Submission o Multiple Prop	16.1	Proponents are allowed to submit multiple proposals as <b>specified in</b> the RFP Data Sheet.
- 1	17. Sealing and N of Proposals	17.1	<ul> <li>Proponents shall submit their proposal by mail or by hand. If so, specified in the RFP Data Sheet, Proponents shall have the option of submitting their Proposal electronically. Procedures for submission, sealing and marking are as follows:</li> <li>(α) Proponents submitting Proposal by mail or by hand shall enclose the original of the Bid in one sealed single envelope, duly marking the envelope as "ORIGINAL BID".</li> </ul>
D. posals	Multiple Prop	16.1	<ul> <li>attorney signed by their legally authorized representatives.</li> <li>Any inter-lineation, erasures, or overwriting shall be valid only in are signed or initialed by the person signing the proposal.</li> <li>SUBMISSION AND OPENING OF PROPOSALS</li> <li>Proponents are allowed to submit multiple proposals as specifie the RFP Data Sheet.</li> <li>Proponents shall submit their proposal by mail or by hand.</li> <li>specified in the RFP Data Sheet, Proponents shall have the opti submitting their Proposal electronically. Procedures for submis sealing and marking are as follows:</li> <li>(α) Proponents submitting Proposal by mail or by hand enclose the original of the Bid in one sealed single enveroence.</li> </ul>

urbanco

ú urbanco HOUSING DEVELOPM CORPORATION C-793/2008

Ons

8

			(b) Proponent submitting Proposal electronically shall follow the electronic bid submission procedures <b>specified in the RFP</b> data sheet.
			The sealed envelope shall:
			(a) bear the name and address of the Proponent;
			(b) bear the name of the Project and shall be addressed to the Lessor;
		17.2	(c) bear the specific proposal reference number of this RFP process indicated in RFP Data Sheet;
			(d) bear the name, address and contact number and contact person of the Proponent.
			(e) bear a warning not to open before the time and date for proposal opening in accordance with ITP 17.1.
			(f) include Form 09 - Proposal Checklist
		17.3	If the envelope is not sealed and marked as required, the Lessor will assume no responsibility for the misplacement or premature opening of the proposal.
18.	8. Deadline for Submission of Proposal	18.1	Proponents must submit the required documents to the online portal no later than the date and time <b>specified in the RFP Data Sheet.</b>
		18.2	Proposals must be received by the Lessor at the address and no later than the Proposal Submission date and time <b>specified in the RFP Data</b> <b>Sheet</b> .
19.	Late Proposal	19.1	The Lessor shall not consider any proposals that arrives after the deadline for submission of proposal specified in ITP 18. Any proposal received by the Lessor after the deadline for submission of proposal shall be declared late, rejected, and returned unopened to the Proponent.
20.	Proposal Opening	20.1	The Lessor shall open Proposals at the address on the date and time <b>specified in the RFP Data Sheet</b> in the presence of Proponent's designated representatives and anyone who choose to attend. Any specific electronic bid opening procedures required if electronic bidding is permitted in accordance with ITP 16.1, shall be <b>specified in the RFP Data Sheet</b> .



urbanco

° Ou

	20.2	The Lessor shall open the proposals one at a time and read out and record the following (a) the name of the Proponent; (b) the presence of original Bid Security;
		<ul><li>(c) the presence of original Bank Guarantee</li><li>(d) any other details as the Lessor may consider appropriate.</li></ul>
	20.3	Only proposals read out and recorded at proposal opening shall be considered for evaluation. No Proposal shall be rejected at the opening except for late proposal in accordance with ITP 18.1 and proposals that are not in accordance with Form 09 - Proposal Checklist.
	20.4	The Lessor shall prepare a record of the proposal opening that shall include, as a minimum: the name of the Proponent; the Price; and the presence or absence of a bid security, if one was required. The Proponents' representatives who are present shall be requested to sign the record. The omission of a Proponent's signature on the record shall not invalidate the contents and effect of the record. A copy of the record shall be distributed to all Proponents who submitted proposal on time.
	E. EVAI	UATION AND COMPARISION OF PROPOSALS
	21.1	Information relating to the evaluation of proposals, comparison of proposals and recommendation of contract award shall not be disclosed to Proponents or any other persons not officially concerned with the RFP process until information on Contract award is communicated to all Proponents in accordance with ITP 31.
21. Confidentiality	21.2	Any attempt by a Proponent to influence the Lessor in the evaluation of the proposals or Contract award decisions may result in the rejection of its proposal.
	21.3	Notwithstanding ITP 20.2, from the time of proposal opening to the time of Contract award, if a Proponent wishes to contact the Lessor on any matter related to the RFP process, it shall do so in writing.
22. Clarification of Proposals	22.1	To assist in the examination, evaluation, and comparison of the proposals, and qualification of the Proponents, the Lessor may, at its discretion, ask any Proponent for a clarification of its proposal, giving a reasonable time for a response. Any clarification submitted by a Proponent that is not in response to a request by the Lessor shall not be considered. The Lessor's request for clarification and the response shall be in writing. No change, including any voluntary increase or

Ù urbanco CORPORATION CORPORATION C-793/2008

10

		decrease, in the prices or substance of the proposal shall be sought, offered, or permitted, except to confirm the correction of arithmetic errors discovered by the Lessor in the evaluation of the proposals, in accordance with ITP 25.
	22.2	If a Proponent does not provide clarifications of its proposal by the date and time set in the Lessor's request for clarification, its proposal may be rejected.
23. Deviations, Reservations, and Omissions	23.1	<ul> <li>During the evaluation of proposal, the following definitions apply:</li> <li>(a) "Deviation" is a departure from the requirements specified in the RFP Documents;</li> <li>(b) "Reservation" is the setting of limiting conditions or withholding from complete acceptance of the requirements specified in the RFP Documents; and</li> <li>(c) "Omission" is the failure to submit part or all of the information or documentation required in the RFP Documents.</li> </ul>
	24.1 24.2	The Lessor's determination of a proposal's responsiveness is to be based on the contents of the proposal itself, as defined in ITP 9.1. A substantially responsive proposal is one that meets the requirements of the RFP Documents without material deviation, reservation, or omission.
24. Determination of Responsiveness	24.3	<ul> <li>A substantially responsive proposal is one that meets the requirements of the RFP Documents without material deviation, reservation, or omission. A material deviation, reservation, or omission is one that,</li> <li>(a) if accepted, would</li> <li>(i) affect in any substantial way the scope, quality, or performance of the Works specified in the Contract; or</li> <li>(ii) limit in any substantial way, inconsistent with the RFP</li> </ul>
		<ul> <li>(ii) limit in any substantial way, inconsistent with the RFP Documents, the Lessor's rights or the Proponent's obligations under the proposed Contract; or</li> <li>(b) if rectified, would unfairly affect the competitive position of other Proponents presenting substantially responsive proposal.</li> </ul>
	24.4	If a proposal is not substantially responsive to the requirements of the RFP Documents, it shall be rejected by the Lessor and may not subsequently be made responsive by correction of the material deviation, reservation, or omission.



Ques

		25.1	Provided that the proposal is substantially responsive, the Lessor shall correct arithmetical errors on the following basis: (a) if there is a discrepancy between the unit price and the total
			price that is obtained by multiplying the unit price and quantity, the unit price shall prevail and the total price shall be corrected, unless in the opinion of the Lessor there is an obvious misplacement of the decimal point in the unit price, in which case the total price as quoted shall govern and the unit price shall be corrected;
25. Corr Arith	ection of Imetical Errors		(b) if there is an error in a total corresponding to the addition or subtraction of subtotals, the subtotals shall prevail and the total shall be corrected; and
			(c) if there is a discrepancy between words and figures, the amount in words shall prevail, unless the amount expressed in words is related to an arithmetic error, in which case the amount in figures shall prevail subject to (a) and (b) above.
		25.2	Proponents shall be requested to accept correction of arithmetical errors. Failure to accept the correction in accordance with ITP 24.1, shall result in the rejection of the Proposal.
	Evaluation of Proposal	26.1	The Lessor shall use the criteria and methodologies listed in Section IV. Qualification and Evaluation Criteria.
		26.2	In the event, the difference in total evaluation scores of two or more Proponents is less than 3% the Proponent proposing the highest revenue (Net Present Value) will be ranked the highest among the Proponents with less than 3% and the rest of the Proponents within this range will be ranked accordingly.
	Lessor's Right to Obtain Additional Documents	27.1	During Evaluation of Section IV. Qualification and Evaluation Criteria, if additional documents are required for the qualification of the proposal submitted by the Proponent, the Lessor shall have the rights to call for additional documents within a set period of time. As such any documents requested within the evaluation period will not affect the evaluation scoring of a Proponent and shall only be for the purpose of qualifying a submitted proposal.
		27.2	a) In the event where more than 01 (one) proposal is received for the RFP, Proponents with higher NPVs are required to submit additional documents in order to qualify, the Lessor shall have the rights to call for additional documents within a set period of time.
			b) In the event where only 01 (one) proposal is received for the RFP, the Lessor may call for additional documents within a set period of time in order to save the time of the allocation.



on

28.	Lessor's Right to Accept Any Proposal, and to Reject Any or All Proposal	28.1	The Lessor reserves the right to accept or reject any proposal, and to annul the RFP process and reject all proposals at any time prior to contract award, without thereby incurring any liability to Proponents. In case of annulment, all proposals submitted and specifically, bid securities, shall be promptly returned to the Proponents.
			D. AWARD OF CONTRACT
29.	Award Criteria	29.1	Subject to ITP 28.1, the Lessor shall conditionally award the Contract to the Proponent(s) whose proposals has been determined to be substantially responsive to the RFP Documents and scored the highest marks as specified in ITP 26, provided further that the Proponent is determined to be qualified to perform the Contract satisfactorily.
		29.2	In case of multiple lots are specified in Section III, the Lessor shall conditionally award the Contract to the Proponents as per evaluation ranking subject to ITP 29.1
30.	Lot Selection	30.1	Lot Selection for the Successful Proponents shall be carried out as per procedures <b>specified in the RFP data sheet.</b>
	Notification of Conditional Award	31.1	Prior to the expiration of the period of proposal validity, the Lessor shall notify the successful Proponent, in writing, that its proposal has been accepted
31.		31.2	Until a formal contract is prepared and executed, the successful Proponents' proposal and the notification of conditional award shall constitute a binding Contract.
		31.3	Failure of the successful Proponent to fulfill the obligations mentioned in the Conditional Award Letter, or sign the Contract in accordance with ITP 3I shall constitute sufficient grounds for the annulment of the conditional award and forfeiture of the bid security. In that event the Lessor may award the Contract to the next highest evaluated Proponent whose offer is substantially responsive and is determined by.
	Signing of Contract	32.1	Promptly upon notification of the conditional award, the Lessor shall send the successful Proponent the Contract
32.		32.2	Within 7 (seven) days of the success fulfilment of the obligation stipulated in Conditional Award Letter, successful Proponent shall sign the Contract with Lessor.



urbanco

13

Quer

# SECTION II. RFP DATA SHEET

ITP 1.1	Name of the Project: Development and Sale of Luxury Residential Buildings in Hulhumalé
	The Reference Number of Proposal Process is: HDC (161)-REM/IU/2023/382
ITP 1.1	
	Maximum foreign Share Percentage: In a Joint Venture, the foreign partner(s) shall hold
ITP 3.2	Maximum <b>65% (Sixty-Five percent) of equity share</b> in the Joint Venture as per Foreign Direct Investment Policy of Ministry of Economic Development.
	B. CONTENTS OF RFP DOCUMENTS
	For <b>clarification purposes</b> only, the Lessor's address is:
	Real Estate Management
ITP 5.1	Housing Development Corporation Ltd.
11P 5.1	Ground Floor, HDC Building
	Hulhumalé, Maldives
	Tel: (+960)3355 314, (+960)3355 376
	E-mail: <u>sales@urbanco.mv</u>
	Webpage:
ITP 5.1	Corporate website - urbanco.mv
	MyHulhumalé Properties website - properties.hdc.com.mv
ITP 5.1	The deadline for request for clarification is on or before <b>30<sup>th</sup> July 2023 at 1400hrs</b>
	The pre-proposal meeting shall take place at the following date, time and place;
	Date: 23 <sup>rd</sup> July 2023
	Time: 11:30hrs
ITP 5.2	Place: Online Meeting held via Zoom
	Interested parties can join pre-proposal meeting via zoom link shared on Invitation for Proposals.
	In order to minimize technical issues please join the meeting 10 minutes prior to the time.
	C. PREPARATIONS OF PROPOSALS
ITP 12.1	Proposal Validity Period: 150 (One Hundred and Fifty) days

urbanco



	The Amount and Currency of Bid Security shall be MVR 500,000.00 (Maldivian Rufiyaa Five Hundred Thousand) or equivalent in United States Dollar (USD).	
ITP 13.1	The source of exchange rate shall be <b>Maldives Monetary Authority (MMA)</b> and the date for the exchange rate shall be 14 (fourteen) days before Proposal Submission deadline.	
	The original bid security as per Form 01 shall be submitted in a sealed envelope and all the proposals submitted shall include copy of the original bid security submitted.	
ITP 13.2	Bid Security Validity Period: <b>180</b> (One Hundred and Eighty) days from the deadline for submission of Proposals.	
	The Amount and Currency of Bank Guarantee shall be the highest amount proposed for the acquisition fee with the <b>inclusion of 8% GST</b> or <b>equivalent in United States Dollar (USD)</b> . Bank Guarantee shall only be accepted from a registered bank of Maldives.	
ITP 14.1	The source of exchange rate shall be <b>Maldives Monetary Authority (MMA)</b> and the date for the exchange rate shall be 14 (fourteen) days before Proposal Submission deadline.	
	The original bank guarantee as per Form 03 shall be submitted in a sealed envelope and all the proposals submitted shall include copy of the original bank guarantee submitted.	
ITP 14.2	Bank Guarantee Validity Period: <b>180</b> (One Hundred and Eighty) days from the deadline for submission of Proposals.	
	D. SUBMISSION AND OPENING OF PROPOSALS	
	Proponents may submit proposals for <b>maximum of 02 (two) lots</b> . Proponents with common shareholders can submit proposals to different lots. If Proponents with common shareholders submit proposal to same lot, both the Proponent will be disqualified.	
	Proponents are to submit proposals separately for each lot.	
ITP 16.1	If submitting proposals for more than 1 (one) lot, 1 (one) set of the following documents can be submitted.	
117-10.1	1. Legal Documents as per Section V Clause 4	
	2. Financial Documents as per Section V Clause 5	
	3. Documents to Prove Experience as per Section V Clause 6	
	4. Bank Guarantee with the highest proposed Acquisition Fee Section V Clause 3	
	All other documents shall be submitted separately for each lot.	
ITP 18.1	Proponents do not have the option of submitting the proposal electronically.	



ITP 18.2	<ul> <li>For physical proposal submission purpose only, the Lessor Address is:</li> <li>Exhibition Center (Ground Floor)</li> <li>HDC Building</li> <li>Huvandhumaa Hingun</li> <li>Housing Development Corporation Ltd.</li> <li>Date: 17<sup>th</sup> August 2023</li> <li>Time: 1300hrs to 1400hrs</li> </ul>
ITP 20.1	For proposal opening shall take place at:         Exhibition Center (Ground Floor)         HDC Building         Huvandhumaa Hingun         Housing Development Corporation Ltd.         Date: 17th August 2023         Time: 1400hrs         Proposal Opening will be held physically in front of the proponents participating at Proposal Opening.
	E. AWARD OF CONTRACT
ITP 30.1	<ul> <li>Each Proponent will be awarded 01 (one) lot from the lots announced under this RFP (Development and Sale of Luxury Residential Buildings in Hulhumalé).</li> <li>If a Proponent is ranked highest for more than 01 (one) lot,         <ul> <li>The Proponent will be awarded with the lot, to which highest acquisition fee rate was proposed.</li> <li>If the Proponent has proposed same acquisition fee rate for more than one lot to which Proponent has been ranked the highest, the Proponent will be awarded with the lot by which will be beneficial for the Lessor.</li> <li>The remaining lot shall then be forfeited and shall then be awarded to the next highest ranked Proponent.</li> </ul> </li> </ul>



16

and

#### SECTION III. LESSOR'S REQUIREMENTS

# 1. SCOPE OF WORKS

Urbanco (Lessor) is seeking for developers and contractors for the Development and Sale of Luxury Residential Buildings in Hulhumalé. The selected party (Lessee) will be responsible for Design and Development of the Luxury Residential Buildings. Moreover, the Lessee will also be responsible for the sale of the residential apartments as per the guidelines set forth by Urbanco. Lessee shall provide the following amenities in the luxury residential buildings:

- Fitness Centre
- Swimming Pool
- Community Room with a minimum capacity of 30 pax.
- Children's play area

# 2. LAND STATUS

- 2.1 The following are to be attended to and cleared by the successful proponent prior to the commencement of development on the respective lands;
  - 2.1.1 Demolition of an existing structure on Lot 10322
  - 2.1.2 Clearance of a large number of trees and vegetation, debris, garbage, and sand stockpiles on lots 11828 and 11829.

#### 3. DEVELOPMENT AND SALES RIGHT CONSIDERATION & PROJECT COST ESTIMATED BY LESSOR

3.1 The cost of development and sales right consideration (land Price) and project cost estimated by Lessor is as follows:

Lot No	Lot Area (SQFT)	Development and sales right consideration Rate (MVR / SQFT)	Development and sales right consideration (Inclusive of 8% GST) (MVR)	Estimated Project Cost by Lessor (MVR)
10322	25,660.00	3,120.00	86,463,936.00	452,646,000.00
11808	24,961.00	3,300.00	88,961,004.00	440,132,400.00
11809	24,652.00	3,300.00	87,859,728.00	434,856,600.00
11828	20,727.00	3,740.00	83,720,498.40	261,162,000.00
11829	23,229.00	3,740.00	93,826,576.80	292,685,400.00

- 3.2 The calculation basis for Project Cost Estimate by Lessor is the project cost of the land lot calculated at the rate of MVR 1,800.00 (Maldivian Rufiyaa One Thousand Eight Hundred) per sqft (Gross Floor Area).
- 3.3 The development and sales right consideration of lots 11808, 11809, 11828, and 11829 shall be settled within the Development Period of 36 months.
- 3.4 The land cost of lot 10322 shall be settled within the Development Period of 39 months.



17

- 3.5 Land cost shall be paid via an escrow / joint account for Luxury Residential Development.
  - 3.5.1 The Developer shall agree to pay 25% of the total deposited payment from the sale of apartments by the end of each month until the land price of Urbanco is covered.
  - 3.5.2 All the sale proceedings shall be deposited to the escrow / joint account.
  - 3.5.3 The Developer and Urbanco shall initiate and complete the account opening process within 30 calendar days from the date of agreement signing.

#### 4. Acquisition Fee

- 4.1. The Lessee shall propose an acquisition fee rate (excluding GST) per square feet
  - 4.1.1 The minimum acceptable acquisition fee rate is MVR 300.00 (Maldivian Rufiyaa Three Hundred) per square feet.
- 4.2. Proposed acquisition fee rate which is less than the minimum acceptable rate shall be disqualified.

# 5. Commercial / Office Space

- 5.1 Lots 10322, 11808 & 11809
  - 5.1.1 If the Developer opts to develop commercial units, Developer shall handover the commercial units to Urbanco.
  - 5.1.2 The Land Cost for the Commercial Area and the Cost for the Development of the Commercial Area will be deducted from the total Land Cost at the rate MVR 1,000 (Maldivian Rufiyaa One Thousand) per square feet.
  - 5.1.3 The Developer shall be granted the offer of first refusal for the commercial units. In which case, the developer shall be responsible for the operation and maintenance of commercial area.
  - 5.1.4 Operation of any F&B related outlets in the commercial units is not allowed.
- 5.2 Lot 11828 and 11829:
  - 5.2.1 The developer shall develop office spaces in the first 3 (three) floors (excluding the ground floor) as per the development guidelines set forth by Urbanco.
  - 5.2.2 The developer should handover these 3 (three) floors to Urbanco
  - 5.2.3 Building usage permit shall be issued proportionately to the handover of office space to Urbanco.

#### 6. PRODUCT DETAILS

#### 6.1 Housing Segmentation

- 6.1.1 The Developer shall target this housing project to the high-end market.
- 6.1.2 The residential units shall comprise units of:
  - 6.1.2.1 2+1 BR unit with a minimum area of 1,000 sqft



18

- 6.1.2.1 2+1 BR unit with a minimum area of 1,000 sqft
- 6.1.2.2 3+1 BR unit with a minimum area of 1,300 sqft
- 6.1.3 If a customer requests for design modifications to accommodate PWD, Developer shall bring the necessary modifications to the design.

# 6.2 Parking

- 6.2.1 Lots 10322, 11808 & 11809
  - 6.2.1.1 For 2+1 BR apartments, 1 (one) motorbike parking space shall be allocated, and for 3+1 BR and above apartments, 2 (two) motorbike parking shall be allocated.
  - 6.2.1.2 Car parking shall be given at the ratio of 2:3
- 6.2.2 Lots 11828 & 11829
  - 6.2.2.1 Office
    - a) 1 Car parking space for every 250m<sup>2</sup> of office GFA
    - b) 1 motorcycle parking for every 60m2 of office GFA
  - 6.2.2.2 Luxury Apartments
    - a) 2 car parking per every 3 (three) apartments
    - b) 2 motorcycle parking per every apartment
- 6.2.3 An additional 10% of the total number of parking must be allocated for visitor parking.
- 6.2.4 Parking should be provided as per the Drawing and Guidelines in Section VII.
- 6.2.5 3 5 % of total motorbike parking slots must be designed for people with disability (PWD.
- 6.2.6 EV charging slots must be provided for 10% of motor parking slots.
- 6.2.7 Basement parking is mandatory.
- 6.2.8 Car parking spots can only be sold to the tenants linked to the sale of residential units and should be available proportionately throughout all categories.
- 6.2.9 Developers cannot lease out parking spots. Sale of any car parking spots unsold at the time of completion of residential unit sale shall be carried out in liaise with Urbanco.
- 6.2.10 Mandatory Motorbike parking shall be allocated free of charge to each unit as per the Guidelines in Section VII.
- 6.2.11 Any additional motorbike parking spots can be sold to the tenants linked to the sale of units. Sale of any motorbike parking spot unsold at the time completion of the residential unit sale shall be carried out in liaise with Urbanco.



# SECTION IV. QUALIFICATION AND EVALUATION CRITERIA

This Section contains all the criteria that the Lessor shall use to qualify Proponents and evaluate the proposals. In accordance with ITP 26, no other factors, methods or criteria shall be used. The Proponent shall provide all the information / Documents requested in the Section V, Business Proposal Requirements and proposal shall fulfill requirements in accordance with ITP 9.1.

#### 1. QUALIFICATION CRITERIA

Proponents that meet the requirement set in Qualification Criteria of Section IV will be evaluated according to evaluation criteria.

#### 1.1. Financial Resources

- (a) Financial resources will be evaluated based on the average bank balance, cash and cash equivalents, receivables, payables and inventory (if relevant) from audited financial statements, or the method of financing proposed by Proponents as per Section V. Business Proposal Requirement, Clause 4.
  - i. Equity financing, proposed for method of financing will be evaluated based on the documents submitted
  - ii. Bank financing proposed for method of financing will be evaluated based on the documents submitted.
  - iii. Equity injection, proposed for method of financing will be evaluated based on the documents submitted
  - iv. External Financing, proposed for method of financing will be evaluated based on the documents submitted.
  - v. Bank statements will not be considered for the financial evaluation.
- (b) Proponents shall prove annual turnover of MVR 100 million (Maldivian Rufiyaa One Hundred Million) in the most recent year (2022), Proponent who do not prove annual turnover of MVR 100 million from their audited financials shall be disqualified. In case of a JV, both parties financials shall be considered to prove annual turnover.
- (c) Proponent shall provide proof of funds to finance the Project Cost Estimated by Lessor as per the method of financing proposed. In case the Proponent is submitting proposal for two lots, Proponent shall provide proof of funding for the lot with the highest Estimated Project Cost.
- (d) Proponents that opt for Bank Financing, shall provide proof of funds for a minimum 30% of Project Cost Estimate by Lessor as Equity Financing. Remaining 70% shall be proposed as Bank Financing.
- (e) Proponents that opt for External Financing, shall provide proof of funds for a minimum 30% of Project Cost Estimated by Lessor as Equity Financing. Remaining 70% shall be proposed as External Financing.
- (f) Proponent that opts the Mortgage for the development and sale rights option, shall provide proof of funds for a minimum 30% of Engineer's Project Cost Estimate as for equity and provide proof of funds for remaining percentage as per proposed method financing opt by Proponents.



20 Om

(g) Proponents who do not show proof of funds to finance the Project Cost Estimated (for the lot) by Lessor shall be disqualified.

# 1.2. Outstanding Payment

- (a) Proponent shall not have any due payment to Lessor on the date of Proposal Submission.
- (b) Proponents who have payment due to Lessor shall be disqualified.

# 1.3. History of Non-Performing Contracts and Compliance with Court Verdicts

- (a) Proponents whose agreement has been terminated due to Proponent's nonperformance within last 05 (Five) years will be disqualified.
- (b) Proponents who do not have complied with any court verdicts in relation to an agreement made with Urbanco, within the last 05 (Five) years shall be disqualified.

# 1.4. Mira Tax Clearance

- a) Proponent shall not have any due tax payment to MIRA.
- b) Proponent who has any tax payments due to MIRA shall be disqualified.

# 1.5. Performance with Urbanco

- a) Proponent, Joint Venture Partner(s) of the Proponent and proposed contractor by the Proponent or Shareholders of Proponent, Shareholders of JV Partner(s) of the Proponent, Shareholders of proposed contractor(s) by the Proponent shall not have any material delays / non conformity for any kind of project awarded by Urbanco.
- b) Any company that the respective shareholders have a share in, who have any material delay in any kind of project awarded by Urbanco, shall be disqualified.



Qu 21

# 2. EVALUATION CRITERIA

Proposals that meet the requirement set in Qualification Criteria of Section IV will be evaluated based on the following criteria and points will allocated as below:

Criteria	Allocated %
a) Acquisition Fee Rate	60%
b) Experience	20%
c) Financial Position	20%
Total	100%

# 2.1. Acquisition Fee Rate - 60%

- a) Proponents with the highest Acquisition Fee Rate will be given the maximum points for Acquisition Fee Rate, whereby points shall be given as prorated for the other Proponents.
- b) Acquisition Fee Rate shall be proposed as per Section III Lessor's Requirement and proposals that are not in accordance to Section III shall result in disqualification.

# 2.2. EXPERIENCE - 20%

a) Development experience will be evaluated based on the value of the completed development / construction projects. Maximum points for development experience will be given if the Proponent or their contractors that have completed projects that amounts to 150% (One Hundred Fifty Percent) of the Project Cost Estimated by Lessor. Points will be given pro-rata basis for Contractors with value completed projects less than 150% of the Engineer's Project Estimated by Lessor.

# 2.3. Financial Position - 20%

- a) Proponent with the highest annual turnover over the past 3 years (2022, 2021 & 2020) shall be given the maximum points for Financial Position where by points shall be given as prorated for other Proponents.
- b) Only audited financial statements shall be used for evaluation for financial position.



urbanco

22

#### SECTION V. BUSINESS PROPOSAL REQUIREMENT

To establish its qualifications to perform the contract in accordance with Section IV Qualification and Evaluation Criteria and to determine the proposal as substantially responsive proposal, Proponent shall provide the information requested in the corresponding documents included hereunder. Proponents are advised to submit the proposal in the following order and include page of content and separators for each section.

#### 1. BID SECURITY AS IN FORM 01

# 2. LETTER OF PROPOSAL AS IN FORM 02

#### 3. BANK GUARANTEE AS IN FORM 03

- 3.1. Bank Guarantee shall only be acceptable from a registered bank in Maldives.
- 3.2. Bank Guarantee amount shall be equivalent to the proposed total Acquisition Fee (inclusive of GST).
- 3.3. If Proponent is submitting proposal for 02 (two) lots then Bank Guarantee amount shall be the highest Acquisition Fee proposed.
- 3.4. Bank Guarantee of the successful Proponents will be claimed as Acquisition Fee payment upon issuance of conditional award letter.

# 4. LEGAL DOCUMENTS:

- 4.1. Copy of Business Registration Certificate.
- 4.2. For Partnership: Partnership Deed / Agreement
- 4.3. For Company; Memorandum and Articles of Association of the Company.
- 4.4. For Company; Board Resolution of the Company confirming Board of Director's approval for proposed work.
- 4.5. Information of the Authorized Representative as in Form 04.
- 4.6. Declaration form as in Form 08.
- 4.7. Power of Attorney to sign on behalf of the Proponent in accordance with ITP 5.2.
- 4.8. In the case of a Proposal submitted by a Joint Venture (JV), notarized JV agreement. (JV Agreement shall be notarized from the origin country of the investor / foreign party)
- 4.9. Company Profile Information Sheet issued by Ministry of Economic Development.

# 5. FINANCIAL DOCUMENTS

- 5.1. Urbanco statement of the Due Clearance
  - 5.1.1. Due clearance statement from Urbanco will be given upon request from the proponent via Due Clearance Form.

Due Clearance Form will be available to download from: <u>https://urbanco.mv/downloads/</u>

5.2. Financing Method(s) as in Form 05



urbanco

23

- 5.2.1. Proposed method(s) of financing the Project Cost Estimate by Lessor and the percentage ratio of method (s). Proposed method(s) of financing for investment can be equity financing, equity injection, bank finance, external finance such as financier company, lines of credit, time deposit, tradable bonds or combination of various financing methods.
- 5.3. MIRA Tax clearance report (shall be issued within the past 03 (three) months period from the date of bid submission).
- 5.4. Audited Financial Statements audited of the most recent 03 (three) years (2022, 2021 and 2020).
- 5.5. Based on the proposed method of Financing, the following documents are required:
  - 5.5.1. Equity Financing by a Sole Proprietorship:
    - a) Monthly Average Balance Confirmation of the most recent 06 months (January 2023 to July 2023) or End Balance Confirmation of the most recent month (July 2023) of business entity shall be submitted. The submitted statement shall be original and authorised by the bank / financial institution.

(If the statement is provided in the letter head of the bank / financial institute with the authorised signature, the statement will be accepted)

- 5.5.2. Equity Financing by a Company;
  - 5.5.2.1.Monthly Average Balance confirmation of the most recent 06 months (January 2023 to June 2023) or End Balance Confirmation of the most recent month (June 2023) of business entity shall be submitted as per the requirements mentioned in the clause 5.5.1. (a).
  - 5.5.2.2. Audited financial statements of most recent year (2022) authorized by a certified audit firm / individual and management account of the year 2023. The audited financial statements must include auditors report shall be signed and stamped by the respective parties.
- 5.5.3. Bank Financing:
  - 5.5.3.1. Bank comfort letter / bank guarantee or any other relevant documents for the bank or financial institutions shall be submitted. The submitted documents shall include the Proponent(s) name and name of proposed work / project (RFP Name).
- 5.5.4. Equity Injection:
  - 5.5.4.1. Letter of commitment from shareholder including the Proponent(s) name and name of the proposed work / project (RFP Name).
  - 5.5.4.2. Shareholder's Monthly Average Balance Confirmation or End Balance Confirmation (as per Section V Clause 5.5.1 (a)) or shareholder's audited financial statements (as per Section V clause 5.5.5).
- 5.5.5. <u>External Financing</u>:



a

- 5.5.5.1. Letter of commitment from financier including the Proponent(s) name and name of the proposed work / project (RFP Name).
- 5.5.5.2. Financier's Monthly Average Balance Confirmation or End Balance Confirmation (as per Section V Clause 5.5.2 (b)) or relevant documents for bank financing by financier (as per Section V Clause 5.5.3) shall be submitted.

# 6. EXPERIENCE

- 6.1. Proponent shall submit documents proving their experience including project completion letters/certificate including project values, reference letter or any other relevant documents proving the experience in the field or similar business activities.
- 6.2. Proponents are required to submit according to Form 05 for Project Completion letter / certificate and Form 06 for reference letter. Project Completion letter and Reference Letters shall be accompanied with client's ID Card copy or Company Registration.
- 6.3. For Government and SOE related projects, project completion letter in the official letter head of the government institute or SOE shall be submitted.

# 7. Proposal Checklist

7.1. Proposal Checklist as in Form 09 should be attached outside the sealed envelope.

Oun 25 urbanco INO DEVELOP C-791/20

#### FORM 01: BID SECURITY FORM

The Issuing Bank shall fill in this Bank Security Form in accordance with the instructions indicated.

\_\_\_\_\_{Bank's Name, and Address of Issuing Branch or Office}

Beneficiary.: Housing Development Corporation Ltd., 3rd Floor, HDC Building, Hulhumalé, Republic of Maldives,

Date.: \_\_\_\_\_

Bid Security No.: \_\_\_\_\_

We have been informed that \_\_\_\_\_\_ {name of the proponent} (hereinafter called "the Proponent") has submitted their proposal dated \_\_\_\_\_\_ {date of proposal submission} for the execution of \_\_\_\_\_\_ {name of project} (hereinafter called "the RFP") under Invitation for Proposal No. \_\_\_\_\_ {invitation for proposal}.

Furthermore, we understand that, according to your conditions, Proposals must be supported by a Bid Security.

At the request of the Proponent, we \_\_\_\_\_\_ {name of Bank} hereby irrevocably undertake to pay you any sum or sums not exceeding in total an amount of \_\_\_\_\_\_ [amount in figures] (\_\_\_\_\_\_) [amount in words] upon receipt by us of your first demand in writing accompanied by a written statement stating that the Proponent is in breach of its obligation(s) under the RFP conditions, because the Proponent:

- (a) has withdrawn its Proposal during the period of Proposal validity specified by the Proponent in the Letter of Proposal; or
- (b) having been notified of the acceptance of its Proposals by the Employer during the period of Proposal validity, (i) fails or refuses to pay lease deposit, or (ii) fails to execute the term and conditions of the conditional award of the Employer.

This guarantee will expire: (a) if the Proponent is the successful Proponent, upon our receipt of copies of the agreement signed by the Proponent and the lease deposit furnished to you upon the instruction; and (b) if the Proponent is not the successful Proponent, upon the earlier of (i) our receipt of a copy your notification to the Proponent of the name of the successful Proponent; or (ii) **180** (Hundred and Eighty) calendar days from {date of submission} of the Proposal for the RFP.

Consequently, any demand for payment under this guarantee must be received by us at the office on or before that date.

This guarantee is subject to the Uniform Rules for Demand Guarantees, ICC Publication No. 758

\_\_\_\_\_

[seal and signature of the bank / financial institution]



Qu

26

# FORM 02: LETTER OF PROPOSAL

Date: ..... Name of the Project: .....

Proposal Reference No: .....

To: Housing Development Corporation Ltd.

Ground Floor, HDC Building

Hulhumalé, Maldives

We, the undersigned, declare that:

- (a) We have examined and have no reservations to the Request for Proposal (RFP) documents including all addenda issued in accordance with Instruction to Proponents (ITP) 6.
- (b) We meet the eligibility requirements and have no conflict of interest in accordance with ITP 3;
- (c) We have not been suspended nor declared ineligible by the Lessor in accordance with ITP 3.4.
- (d) We have no outstanding payment due to the Lessor and any outstanding tax payment to MIRA in accordance with Section IV.
- (e) We have no non-performance of a contract and non-compliance with court verdicts in accordance with Section IV.
- (f) We, ------(insert business name and business registry number), offer to ------(insert name of the Project).
- (g) We propose Acquisition Fee rate (exclusive of GST) of:

Lot Number	Proposed Acquisition Fee per square feet (MVR)
Lot1 :	MVRLL
Lot 2:	MVRLL

Note: Acquisition Fee can be proposed for maximum 2 lots only per Proponent and in case of any discrepancies between the amount mentioned in numerical values and amount in words, amount written in numerical values will be considered.



- (h) We undertake, to settle the value of land price within 36 / 39 months from the date of land handover.
- (i) Where the proposal is successful, we undertake, to adhere the Drawings and Guidelines stated in Section VII, during the design and construction of the development.
- (j) Our proposal shall be valid for a period of One Hundred and Fifty (150) days from the date of proposal submission deadline in accordance with RFP document and it shall remain binding upon us and may be accepted at any time before the expiration of that period.
- (k) We understand that this proposal, together with your written acceptance thereof included in your notification of award, shall constitute a binding contract between us, until a formal contract is prepared and executed; and
- (I) We understand that Lessor is not bound to accept the highest evaluated proposal or any proposal that may receive.

# **Proponent:**

Name:	
(Seal)	
Address:	

Duly authorized to sign the proposal for and on behalf of the Company:

Name: .....

Title: .....

Signature: .....

Date: .....



# FORM 03: BANK GUARANTEE

WHEREAS, (Name of Proponent, NID Number) (hereinafter called "the Proponent") has submitted their proposal dated (date of submission of proposal) for execution of (Name of the Project) – (herein after) called the "RFP", under Invitation for Proposal No. ------ (Invitation for Proposal).

KNOW ALL PEOPLE by these presents that We (name of bank) having our registered office at (address of bank) (here in after called "the bank") are bound unto the Housing Development Corporation Ltd of the Republic of Maldives.

Housing Development Corporation of the Republic of Maldives (here in after called "Lessor") in the sum of MVR (amount in numeric) (amount in words) for which payment well and truly to be made to the said Lessor, the Bank binds itself, its successors, and assigns by these presents.

Sealed with the Common Seal of the said Bank this (proposal opening date) day of 2023.

The condition of this obligation is:

i. If the Proponent is awarded with the Lot

We undertake to pay to the Lessor up to the above upon receipt of his first written demand, without the Lessor having to substantiate his demand, provided that in his demand the Lessor will note that the amount claimed by him is due to him owing to the occurrence of the above condition.

This Guarantee will remain in force up to including the (Date) (180 days from the above-mentioned date) after the deadline for submission of this Guarantee or as it may be extended by the Lessor, notice of which extension(s) should be given to the Bank. The extension should be approved and accepted by the bank and duly acknowledged by the bidder.

Notwithstanding anything here above contained, our liability under this guarantee is restricted to of MVR (amount in numeric) (amount in words), and will expire 180 (One Eighty) days from the date of issuance of this Guarantee, i.e. on (Date). Unless a claim is lodged against us in writing on or before that date, our liability under this Guarantee will cease without any further notice to you

(Seal and signature of the bank / financial institution)



# FORM 04: INFORMATION OF THE AUTHORIZED REPRESENTATIVE

Date: .....

Proposal Reference No:.....

To: Housing Development Corporation Ltd. Ground Floor, HDC Building Hulhumalé, Maldives

This is to authorize (*Name, ID number*) as a representative of (*Name of the Proponent*) to carry out the Project related to RFP (ref no) and to liaise with Lessor on behalf of the (*Name of the Proponent*)

# Proponent:

Name: .....

Address: .....

Signature and Stamp

# Authorized Representative (preferably fulltime personal):

Name: .....

Designation:	
--------------	--

ID Number: .....

Contact Num	ber:
-------------	------

Email Address:	Email	Address:	
----------------	-------	----------	--

Signature



# FORM 05: FINANCING METHOD(S)

Date: .....

Name of the Project: .....

Proposal Reference No:.....

To: Housing Development Corporation Ltd.

Ground Floor, HDC Building

Hulhumalé, Maldives

Where the proposal is successful, we undertake, to finance the project/work under:

(Method of financing) (percentage ratio)
(Method of financing) (percentage ratio)
(Method of financing) (percentage ratio)

We hereby confirm and agree to finance the project/work will be financed by the above-mentioned method(s). We have submitted relevant documents to provide proof of funding, to the proposed method(s) of financing the project/work. We understated that the proposal will be disqualified if the documents do not show proof of funds to finance the estimated investment cost or if the documents are not in accordance with Section V. Business Proposal Requirement Clause 5. Financial Documents.

# **Proponent:**

Name: .....

Address: .....

Signature and Stamp



# FORM 06: FORMAT FOR PROJECT COMPLETION CERTIFICATE

[INSERT PROPONENT LETTER HEAD]

# **PROJECT COMPLETION CERTIFICATE**

- 1. **Project:** [Insert Completed Project Name] [Insert Building Name /Lot Number]
- 2. Agreement No: [Insert Agreement Number] [Insert Agreement Date]
- Client: [Insert Company Name of The Developer/Contractor] [Insert ID Card No / Business Registration No] [Insert Company Name of The Developer/Contractor]
   Contractor: [Insert Company Name of The Developer/Contractor]
- [Insert Registration No:] [Insert Address]

# 5. Project Information:

Total Project Value: [insert project value in Maldivian Rufiyaa MVR) Start Date: [insert project start date] Completion Date: [insert project completion date] Any Additional details of the Completed Project: (construction area, floor height)

The project was awarded to [Insert Developer/Contractor Name] for the [Insert Project Name] and the project was completed and handed over to [Insert Client Name] on [Insert Completion / Handover Date].

#### [Signature On Behalf Of The Developer/Contractor]

Name: .....

Company Registration No. : .....

Designation: .....

Signature: .....

Seal: .....

I hereby confirm and certify that work under the above-named project [Insert Project Name] has been satisfactorily executed and completed by [Developer / Contractor Name]



[Signature On Behalf Of The Client]
Name:
Company Registration No. :
ID Card No:
Contact No:
Signature:
Seal:

Include a copy of ID Card copy of the client or Copy of Company Registration of the Client



#### FORM 07: FORMAT FOR REFERENCE LETTER

[Insert Client Letter Head] [Client Name] [Client Address] [Client Contact No.] [Client Email]

Date: [Insert Date] Reference No: [Insert Reference Number]

# TO WHOM IT MAY CONCERN

This letter of reference is issued to [insert Proponent Name] for the [insert work/service name]. We confirm with our best knowledge that [Insert Proponent Name] has satisfactorily completed [insert work / service name] from [start date] and to [completion date] and the value of the work completed was [insert value of work/service completed in Maldivian Rufiyaa MVR]

[Optional] [Insert Proponent Name] carried out [insert scope of work/services or brief description of the work/services].

We recommend the *[work/services]* of *[Insert Proponent Name]* and endorse the credibility and the professionalism of their services.

Should you require any further queries on the above references, please feel free to contact me.

Sincerely,

[Sign] [Signatory Name] [Designation]

Include a copy of ID Card copy of the client or Copy of Company Registration of the Client



#### FORM 08 - DECLARATION OF IMMEDIATE FAMILY MEMBERS

Date:
Name of the Project:
Proposal Reference Number:
Proponent Name:
Name of the Authorized Signatory:

# We, [insert business name and business registry number], hereby confirm and declare that;

 has a relation (Immediate family members employed at Urbanco) that puts in a position to influence the proposal of the proponent, or influence the decisions of the Lessor regarding the RFP process, (Yes/No)

NID No.	Family member / Relatives Name	Relationship	Position/Title

2. If Yes, specify the details relating to the information pursuant to Clause 1 above are as follows;

# 3. I hereby confirm the following;

- a. That the information above is true, accurate and if all or any part of them are found to be untrue, Urbanco shall have the right to disqualify and reject the bid/proposal/quotation or terminate the agreement/work order,
- b. I am also obliged to inform and disclose to Urbanco if there are any changes to the declaration herein, within ten (10) days from the occurrence of such changes.

Name: .....

Date: .....

Signature



# FORM 09 - PROPOSAL CHECKLIST

Proponents are required to Form 09 – Proposal Checklist outside the sealed envelope of the Proposal

Proponent	For		
	Urbanco		
	use		
		1.	Bid Security as in FORM 01
		2.	Letter of Proposal as in FORM 02
		3.	Copy of Business Registration Certificate
		4.	Bank Guarantee as in FORM 03
		5.	JV Agreement as in Section V. 4.8
		6.	Board Resolution as in SECTION V 4.4

NOTE:

• PROPOSALS WITHOUT THE SPECIFIED DOCUMENTS STATED IN THE FORM 09 PROPOSAL CHECKLIST WILL BE REJECTED AT THE TIME OF PROPOSAL OPENING.

36 QN Ú urbanco CORPORATION C-793/2008

### FORM 10 - PROPONENTS CHECKLIST

Proponents shall confirm that all the required documents are submitted along with the proposals submitted. Proponents Checklist shall be checked and signed by the proponent and shall be submitted along with the proposal.

Prop	osal Documents:
	Letter of Price Proposal as in Form 02
	Bid Security as in Form 01
	Bank Guarantee as in Form 03
	Business Plan (if required)
Lego	I Documents:
Sole	Proprietors:
	Business Registration Certificate
	Information of the Authorized Representative as in Form 04
	Power of Attorney to sign on behalf of the Proponent
Com	panies:
	Business Registration Certificate
	Information of the Authorized Representative as in Form 04.
	Power of Attorney to sign on behalf of the Proponent
	For Partnership: Partnership Deed / Agreement
	Memorandum and Articles of Association of the Company
	Board Resolution of the Company confirming Board of Director's approval for proposed work
Fina	ncial Documents:
	Urbanco statement of the Due Clearance
	MIRA tax clearance report
	Audited Financial Statements of the most recent 03 (Three) years (2022, 2021 and 2020)
Docu	ments required based on the chosen Method of Financing:
lf equ	uity financing is proposed:



For sole proprietors: monthly average balance confirmation of 12 (twelve) months and sealed
by bank/financial institution

For companies: Audited Financial statements of the most recent 3 (three) years (2022, 2021 & 2020) or monthly average balance confirmation of 12 (twelve) months and sealed by bank/financial institution

If bank financing is proposed:

Bank Comfort letter

If equity injection is proposed:

Commitment letter of shareholders

Average monthly balance of the most recent 06 months (February 2023 to July 2023) authorized by bank/financial institution of the shareholders (OR)

Audited Financial statements of the most recent 3 (three) years (2022, 2021 & 2020) and Management Accounts of the current year (2023) (OR)

Relevant documents for bank financing by shareholder (as per Section V Clause 5.5.3) (OR)

Relevant documents for external financing by shareholder (as per Section V Clause 5.5.5)

If external financing is proposed:

Commitment letter of the financier

Average monthly balance of the most recent 06 months (February 2023 to July 2023) authorized bank/financial institution of the external financier (OR)

Audited Financial statements of the most recent 3 (three) years (2022, 2021 & 2020) and Management Accounts of the current year (2023) (OR)

Relevant documents for bank financing by financier (as per Section V Clause 5.5.3)

We hereby confirm that we have submitted the above-mentioned documents along with the proposal. We understated that the proposal will be disqualified if the documents are not in accordance with Section V. Business Proposal Requirement.

#### **Proponent:**

Name: .....

Address: .....

Signature and Stamp

UIDANCO HOUMAND DEVELOPMENT CORPORTION C-793/2008

		Housing Development Corporation Ltd				
		HDC Building				
		Hull	numalé			
1.	Parties to the Agreement	suc	cessors-		nco", which expression shall include its nistrators and lawful assignees where the	
		[Ad	dress of	the successful Proponent		
		suc	cessors-		oper'", which expression shall include its nistrators and lawful assignees where the	
2.	Objective	2.1.	2.1. To provide business opportunities to undertake development projects in Hulhumalé and to incentivize completion of high-end residential developments in a timely manner.			
		3.1.	The La	nd lots to be allocated fo	the project are:	
			#	Lot No	Lot Area (Sq.ft)	
			1	10322	25,660	
3.	Lot Number		2	11808	24,951	
	and Area (Sqft)		3	11809	24,652	
			4	11828	20,727	
			5	11829	23,229	
		4.1. 4.2.			development of high-end residential units. he intended land uses are prohibited in the	
		allocated land lot.				
4.	Land Usage	4.3.		evelopment on the land s ng and Development guic	nould be in compliance with the Hulhumalé lelines.	
		5.1.		U	ns within 60 calendar days of conditional	
		award letter: 5.1.1. Submission of Performance Guarantee as per clause 6.				
-	O an diti an a				al of Concept Drawing as per clause 7.	
5.	Conditions Precedent		5.1.2. 5.1.3.		ment & Sale Rights Acquisition Fee as per	

### SECTION VI. CONTRACT TERMS

Ú 39 urbanco HOUSING DEVELOPMENT CORPORATION C-793/2008

	5.1.4. In case of a JV, proponent is required to submit JV agreement and registration within 14 calendar days from the notification of conditional award letter.
6. Performance Guarantee	<ul> <li>6.1. Submission of Performance Guarantee amounting to 5% of the Project Value, shall be paid to Urbanco within 30 Calendar Days of Conditional award letters. However, the performance guarantee amount is subjected to the following;</li> <li>6.1.1. For Local Parties: 5% of the estimated project value.</li> <li>6.1.1. If 5% of the estimated project value is less than MVR 500,000.00 the party shall pay a Performance Guarantee of MVR 500,000.00. If 5% of the estimated project value is more than MVR 5,000,000.00 the party shall pay a Performance Guarantee of MVR 5,000,000.00.</li> <li>6.1.2. For International Parties: 5% of the estimated project value.</li> <li>6.1.2.1. If 5% of the estimated project value is less than USD 100,000.00 the party shall pay a Performance Guarantee of MVR 5,000,000.00.</li> <li>6.1.2. For International Parties: 5% of the estimated project value.</li> <li>6.1.2.1. If 5% of the estimated project value is less than USD 100,000.00 the party shall pay a Performance Guarantee of USD 100,000.00.</li> <li>6.1.2.1. If 5% of the estimated project value is less than USD 100,000.00.</li> <li>If 5% of the estimated project value is more than USD 1,000,000.00 the party shall pay a performance Guarantee of USD 1,000,000.00</li> <li>If 5% of the estimated project value is more than USD 1,000,000.00 the party shall pay a performance Guarantee of USD 1,000,000.00</li> </ul>
	<ul> <li>6.2. The Performance Guarantee should be valid throughout the development period plus 3 additional calendar months from completion of development.</li> <li>6.3. In case of agreement termination within the development period, Developer has the right to claim Performance Guarantee.</li> </ul>
	<ul> <li>7.1. The Developer shall submit concept drawings as per the Hulhumalé development guidelines, within 30 calendar days from the receipt of conditional award letter. While submitting the RFP, proponents should declare that the concept drawings will be submitted in accordance with the submission criteria and development guideline.</li> <li>7.2. If the submitted concept drawing is as per the development guidelines,</li> </ul>
	<ul><li>Urbanco must provide the approval within 14 working days from the submission date.</li><li>7.3. If the submitted concept design is not as per the development guidelines, Urbanco must provide comments to the Developer within 14 working days</li></ul>
7. Concept Drawings	<ul><li>from submission.</li><li>7.4. Urbanco will allow first revised submission to developer without any penalty charges.</li></ul>
	<ul><li>7.5. Developer must ensure rectifications are made as per the comments of Urbanco and submit within 14 working days of Urbanco's comments being communicated.</li></ul>
	7.6. Revised concept cannot be submitted prior to receiving comments from Urbanco.
	<ul> <li>7.7. The Developer will have to address all issues highlighted in comments for drawings prior to submission of revised concept.</li> <li>7.8. If the developer fails to get approval after first revised submission, Urbanco</li> </ul>
	will allow second revised submission with a penalty of MVR 5,000.



		T
		7.9. If the developer fails to submit the concept drawings as per the development guidelines and get approval for the concept with the second revised
		<ul> <li>submission, Urbanco will cancel the conditional award letter.</li> <li>7.10. If the concept is changed / revised and resubmitted for approval, after the initial approval has been given, the developer will be charged a review fee of</li> </ul>
		<ul><li>MVR 3 per square meter.</li><li>7.11. The Urbanco must inform in writing to the Developer of the approval or</li></ul>
		rejection of the revised concept drawings submitted.
3.	Development &	8.1. Development & Sale Rights Minimum Acquisition Fee is MVR 300 (Three Hundred Ruffiya ) per sqft of lot area shall be paid before the approval of
	Sale Right	detailed drawing design from Urbanco.
	Acquisition Fee	8.2. The acquisition fee is the proposed acquisition fee by the Developer.
		9.1. Developer must submit the detailed drawings, as per the approved concept
		and Hulhumalé Development guidelines within 60 calendar days of agreement signing date.
		9.2. If the submitted detailed drawings is as per the approved concept and Hulhumalé development guidelines, Urbanco must provide the
		approval within 14 working days of submission date. 9.3. If the submitted detailed drawings in not as per the approved concept
		drawings and Hulhumalé development guidelines Urbanco must provide the comments within 14 working days with a 14 calendar days period to
9.	Detailed	Developer to submit revised drawings as per the comments.
	Drawings	9.4. Urbanco will allow first revised submission to developer without any penalty charges.
		9.5. If the developer fails to get approval after first revised submission, Urbanco
		will allow second revised submission with a penalty of MVR 10,000.
		9.6. If the Developer fails to get approval for the detailed drawings with the
		second submission, Urbanco will consider it as failure to fulfill the condition and will lead to the termination of the agreement.
		9.7. Urbanco will charge the Developer as per Urbanco's drawings approval fee
		at the time of detailed drawings approval and the approval will be released upon Developer making payment.
		10.1. The residential units shall comprise of units of 2+1 bedrooms and 3+1
		bedrooms but will not be limited to any of the apartment type. 10.2. 2+1 bedrooms residential units shall have a minimum of 1,000 sqft and 3
		bedrooms residential units shall have a minimum of 1,300 sqft.
0.	Housing	10.3. The target market for this housing project shall be essentially for high
	Segmentation	income earners.
		10.4. If a customer requests for design changes for PWD, developer should bring
		the necessary changes
	Commercial	11.1. For lot 10322, 11808 & 11809:
11.	Commercial / Office Units	11.1.1. In case the developer opts to develop commercial units, the
	- 1100 01110	consideration for development & sale rights for commercial area



r					
	11.1.2.	per sq. ft) would development & sa The developer sh commercial units. for the operation a developer shall not Building usage p	be deducted from the le rights. In all be granted offer In which case, the devi Ind maintenance of the toperate an F&B outlet	d proportionately to the	
	11.2. For lot 1 11.2.1.	1828 & 11829 The developer sh Urbanco.	all handover 03 floor	s of the office space to	
	<ul> <li>11.2.2. The consideration for development &amp; sale rights for office space (at MVR 1000 per would be deducted from the total consideration for develop sale rights.</li> <li>11.2.3. Building usage permit shall be issued proportionately</li> </ul>				
	12.1. Devek follow	oper should settle the	spaces to Urbanco. e condition of developn	nent and sale rights as	
	Lot no	Lot Area (Sq.ft)	Development & Sales Rights Consideration Rate exclusive of GST	Consideration for development & sale rights inclusive of GST	
	10322	25,435.10	3,120.00	85,706,112.96	
12. Consideration	11808	25,187.53	3,300.00	89,768,356.92	
of Development	11809	24,713.91	3,300.00	88,080,375.24	
& Sale Right	11828	24,397.89	3,740.00	98,547,957.29	
	11829	20,913.93	3,740.00	84,475,546.06	
	by the 12.3. Consid within 12.4. Consid	Developer. deration for develop the development pe deration for developr	ment & sale rights for l riod of 39 months.	t 10322, shall be the borne ot 10322 should be settled ot 11808, 11809, 11828 & 11829 of 36 months	



	T					
	12.5.	Consideration for development & sale rights shall be paid via an escrow/joint				
		account for Luxury Residential Development				
		12.5.1. To set up an escrow account (as per the framework of escrow model) where all the sale proceedings are deposited to this account.				
		12.5.2. The developer shall retain 25% from the sales proceed from each unit				
		until the total consideration for development & sale rights is settled 12.5.3. All Sale and Purchase agreements (including full payment, end-user				
		12.5.3. All Sale and Purchase agreements (including full payment, end-user and other) shall be signed as a tripartite agreement with the				
		approval of Urbanco.				
		12.5.4. All payment collection relating to the sale of units shall be through the escrow account only				
		12.5.5. All payments directly by the customer/bank including reservation				
		fee/booking fee and sale payment shall be deposited only to the				
		escrow/joint account.				
	12.6	The developer and Urbanco shall initiate and complete the account opening				
	12.0.	process within 30 calendar days from the signing of the agreement.				
	13.1.	The developer has to secure 100% finance for the project.				
13. Financing of	13.2.					
the Project		Urbanco's policies and guidelines.				
	14.1.	Parking has to be provided as per the planning guidelines of the land lot.				
	14.2.	Basement parking is mandatory.				
	14.3.	Car parking spots can be sold to the tenants linked to the sale of units.				
	14.4.	Developer cannot lease out parking spots. Any car parking spots unsold at				
		the time of completion of residential unit sale should be carried out in liaise				
		with Urbanco.				
	14.5.	Motorbike parking shall be allocated free of charge to each unit as per the				
l4. Parking		planning guidelines.				
	14.6.	Any additional motorbike parking spots can be sold to the tenants linked to				
		the sale of units. Any motorbike parking spot unsold at the time completion				
		of residential unit sale should carried out in liaise with Urbanco.				
	14.7.	The cost for the development of office parking area to Urbanco on lot 11828				
		& lot 11829 would be deducted from the total consideration of development				
		& sales rights at the rate of MVR 1,000 per sqft.				
	15.1.	Construction period for the project shall be 36 months from the date of land				
		handover for Lot 11808, 11809, 11828 & 11829.				
	15.2.	Construction period for the project shall be 39 months from the date of land				
		handover for Lot 10322.				
등 값 구남을 합	15.3.	Urbanco must hand over the land to the developer within 7 working days of				
		detailed drawings approval.				
15. Time Line	15.4.	Developer must submit, if required by relevant authorities, approved EIA				
		report within 30 calendar days of detailed drawing approved date.				
	15.5.	Developer must submit the BOQ and the manpower plan within 30 calendar				
		days of detail drawings approval date.				
	15.6	Developer must submit, if required by relevant authorities, approved EIA				



-		1	
		15.7.	Developer must submit project plan and schedule timeline within 30
			calendar days from date of approval of detailed drawings
		15.8.	Developer must mobilize to the development site within 30 days of land handover date.
		15.9.	Developer must complete the foundation as per the approved drawings within 120 days of land handover date.
		15.10.	Developer must complete the super structure as per the approved drawings within 650 days of land handover.
		15.11.	Developer must complete the construction and finishing work within 1095 days of land handover.
		15.12.	Developer must start the usage of the building or commence the intended operation within 30 days of completion of the construction.
		10.1	
		16.1.	The developer shall appoint locally registered Project Management (PM)
16	Project		consultant within 30 days of land handover for quality assurance of the
10.	-		building as per Quality Assurance Criteria and be responsible to the Project
	Management Consultant	10.0	Management Consultant.
	consultant	16.2.	The Requirements, Duties and Responsibilities of the Project Management
			consultant should be in accordance with the drawings and guidelines.
		17.1.	The developer must sell the housing units to the individuals allowed under
			the Maldivian law.
		17.2.	Approval for sale can be granted upon 20% of civil work completion.
		17.3.	Developer can start the marketing and promotion of the housing units after
			agreement signing.
		17.4.	A booking fee of maximum MVR 50,000 can be collected from the customers
			when booking, however this has to be part of the price of the housing unit.
		17.5.	Developer shall ensure all the reservations, bookings and sale of the Housing
			Units shall be made in the name of Urbanco.
		17.6.	Developer shall complete the sale of the residential units and parking within
			12 (twelve) months starting from the date of completion of sale including the
			signing of the Sale and Purchase agreement with customer and initiation of
17.	Sale of Housing		unit registration process.
	Unit	17.7.	If the sale has not been completed within the period defined in Clause 17.7,
			the sale of unallocated residential units and parking shall be carried out in
		17.0	liaise with Urbanco.
		17.8.	The sale of the units shall be carried out via online websites and platforms
		17.9.	Managed by Lessor. All the sale and purchase agreements (including not limited to self-financing
		17.5.	and bank financing) shall be signed as a tripartite agreement with the
			approval of Urbanco.
		17.10.	All payment collection relating to the sale of units shall be through the
			escrow account only.
		17.11.	All payments directly by the customer / bank including reservation fee /
			booking fee and sale payment shall be deposited only to the escrow / joint account.



18.	Condominium Society	18.1.	The Developer shall form a condominium society within the buyers who shall undertake the management and operation of the Residential Units after the sale. The Developer shall include as a condition of the Sale and Purchase Agreement, that the buyer shall contribute monthly fees (e.g.: maintenance fees, general management, insurance) to the condominium society formed.
		19.1.	Detailed drawing has to be submitted for approval to Urbanco within 60 days of agreement signing
		19.2.	Submit project plan and schedule timeline within 30 (thirty) calendar days from the date of approval of detailed drawings.
		19.3.	EIA has to be submitted to Urbanco within 30 days of detailed drawing approval if applicable by EPA.
		19.4.	BOQ and the work schedule has to be submitted to Urbanco within 30 days of detailed drawing approval.
		19.5.	Developer should mobilize the workforce within 30 days of site hand over.
		19.6.	Construction period for the project shall be as per clause 15.1 & 15.2.
9.	Duties and	19.7.	The developer has to secure 100% finance for the project
	Obligations of Developer	19.8.	Submit monthly progress report of the development project once the development site is mobilized. Urbanco shall have the right to publish the progress update to online website / platforms managed by Urbanco on timely manner.
		19.9.	Comply with all the protocols, guidelines and regulations of the relevant authorities.
		19.10.	Communicate and obtain approval from Urbanco for any changes to the structure of the buildings.
		19.11.	The developer will have to address all issues highlighted in comments for drawing prior to submission of revised concept.
		19.12.	If the developer fails to finalize the concept drawings within the period, the conditional offer will be cancelled.
	Duties and Obligations of Urbanco	20.1.	Urbanco must handover the development site to the developer within 7 (seven) working days of Detailed Drawing approval.
		20.2.	Urbanco must provide access to the land lot to the lessor for surveying, soil testing or for any other accepted request made by the developer during the drawing's stages.
		20.3.	Urbanco should not unreasonably withhold any approvals requested by the developer in relation to the development and operation of the land
		20.4.	Urbanco must review and provide if any comments within 14 (fourteen) working days of submission of the detailed drawings by the developer.



	20.5. Urbanco must release the Performance Guarantee upon successful completion of the development and commencement of operation by the developer.
21. Penalty	<ul> <li>21.1. A penalty of 0.01% of the estimated project value per day will be levied on any extension to the deadline of completion of construction and finishing works.</li> <li>21.2. If any damage is caused to the public infrastructure or Urbanco property due to the act of or negligence of the lessee, penalty between MVR 50,000 to MVR 100,000 should be applied along with actual cost of repair to the said damage.</li> </ul>
22. Termination	<ul> <li>22.1. If the Developer fails to perform any of its obligation under the agreement, the Developer shall be granted a period to rectify the breach along with a fine amount between MVR 5,000 and MVR 100,000 considering the degree of the breach, to be determined by the sole discretion of the Urbanco.</li> <li>22.2. If the Developer fails to pay the fine and cure the breach within the extension period, the Urbanco has the right to terminate the agreement and give the Developer a duration of not less than 30 calendar days to vacate the land and handover the land to the Urbanco.</li> <li>22.3. The Developer may terminate the agreement by serving 6 months' written notice upon the Urbanco of its intention to do so for any reason whatsoever.</li> <li>22.4. If any development has been undertaken at the time of termination, the development will be valued at cost by an independent valuer.</li> <li>22.5. If the Developer fails to achieve any hard deadlines by 150% Urbanco will terminate the agreement, under no circumstances this clause should be taken as an automatic time extension to any hard deadlines given in the agreement.</li> <li>22.5.1. For example, if the deadline for the submission of detail drawings is 90 days from agreement signing, however for any reason if the drawings is submitted later then (90*150%) 135 days from agreement signing.</li> <li>22.6. If for any reason if the Developer is penalized and the total accumulated penalty amount exceeds 20% of the project value, Urbanco has the right to terminate the agreement.</li> </ul>
23. Process of agreement Termination	<ul> <li>23.1. Upon agreement termination, Urbanco shall claim any Performance Guarantee submitted in relation to the agreement.</li> <li>23.2. Upon agreement termination, the Developer must give the ownership of the approved drawings to Urbanco, under the agreement.</li> </ul>
24. Possession of immovable assets	<ul> <li>24.1. Upon termination Urbanco will take the possession of any immovable assets on the land.</li> <li>24.2. Any such assets should be valued at cost based on the BOQ and the work done.</li> <li>24.3. Urbanco can allocate the development to a new Developer via an open RFP process, EOI process or any other allocation method that is in place.</li> </ul>



	24.4. When announcing to select a new Developer, Urbanco should include a base
	acquisition cost which is agreeable to both parties but not higher than
	the cost value of the asset.
	24.5. Once the development is successfully allocated to a new party and base
	acquisition cost is fully recovered, Urbanco should pay to the party the value
	of work done after deducting for the sales proceeds.
	24.6. In case, Urbanco fails to secure a new party through an open RFP process
	EOI process or any other allocation method that is in place, the existing
	developer will not be entitled to any compensation and has to vacate the
	premises upon termination
	25.1. Development period: Development period means duration from agreemen
	signed date to the date of commencing the usage of the development fo
	the intended purpose.
	25.2. Construction Period: Construction period is the duration from land handove
	to the date of completion of the construction and finishing works.
	25.3. Hard Deadlines: Hard deadlines are the deadlines for the following tasks:
25. Definitions	25.3.1. Date for the submission of the detailed drawings
	25.3.2. Date for the completion of the construction and finishing works
	25.3.3. Payment of Development and Sale Rights cost
	25.4. Urbanco delays: Urbanco delays mean any delays from Urbanco side ir
	providing any comments or approval or land handover, in such a case

DISCLAIMER:

- This contract terms only includes the key points of the agreement. The agreement is not limited to the clauses included in this contract terms.
- The proposal submitted by the successful Proponent shall be a part of the agreement.

om<sup>1</sup> ſ urbanco CORPORATION C-793/2008

### SECTION VII. DRAWINGS AND GUIDELINES

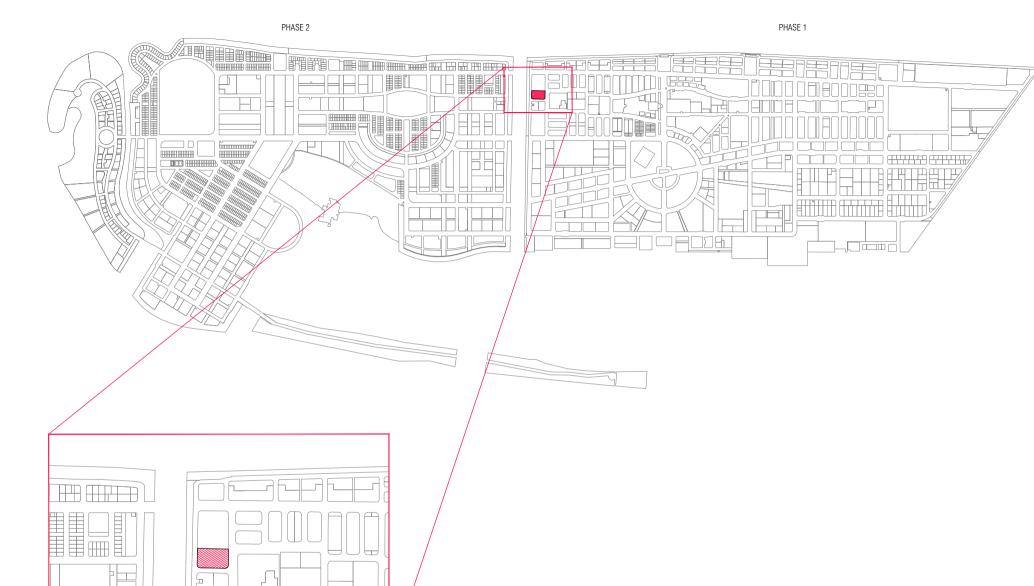
# 6.3 Drawings

The drawing contains the location map and lot / unit map of the land to be allocated for this RFP process. (Refer to next page).

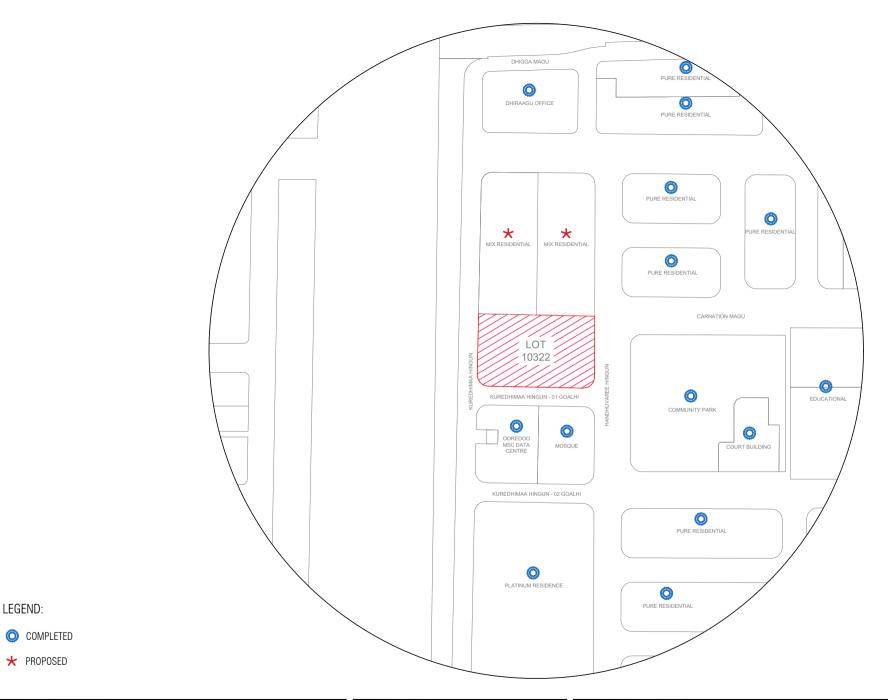
#	Lot No	Usage	Lot Area (Sq.ft)
1	Lot 10322	Development and Sale of Luxury Residential Building	25,660.00
2	Lot 11808	Development and Sale of Luxury Residential Building	24,961.00
3	Lot 11809	Development and Sale of Luxury Residential Building	24,652.00
4	Lot 11828	Development and Sale of Luxury Residential Building	20,727.00
5	Lot 11829	Development and Sale of Luxury Residential Building	23,229.00

\* Areas in the drawings is subjected to minimal changes.



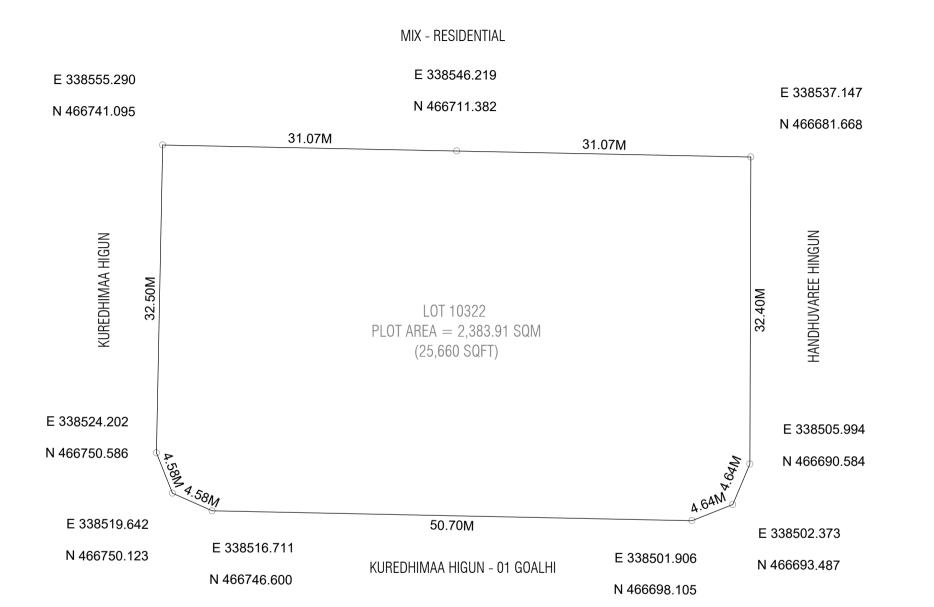


				PLANNERS		SURVEYORS		
				Drawn by:	Revised by:	Surveyed by:	Revised by: Basith	ندَسِمَد ، وَوَرُدَمَة تَارَمُ عَمَدَ وَرَجًا
				Drawn date:	d í	Surveyed date:	Revised Date: 07th June 2023	Urbanco Housing Development
	Drawing Name : Location map	Drawing Stage: Final map	Scale: N.T.S	Checked by:		Checked by: Ali Sujau	Approved by: Muhammad Ibraahim	Corporation Limited

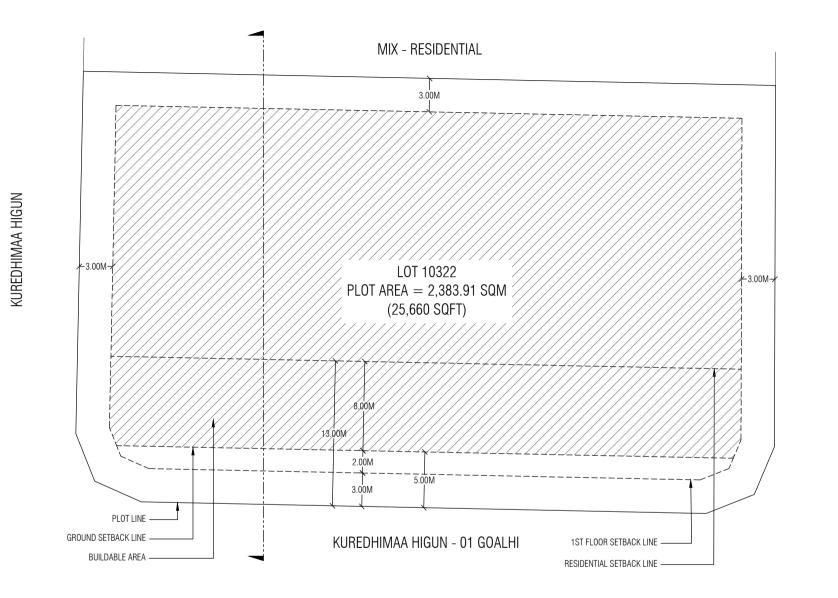


LEGEND:

L OT 10000	PLANNERS	SURVEYORS	
LOT 10322	Drawn by: Manha Revised by:	Surveyed by: Revised by:	اللاسفار بافترادها الزشاه وبغا
	Drawn date: 05th July 2023	Surveyed date: Revised Date:	Housing Development
rawing Name : Site Context Map Drawing Stage: Final map Scale: N.T.S	Checked by: Mohamed Razzan Abdulla	Checked by: Approved by:	Corporation Limited



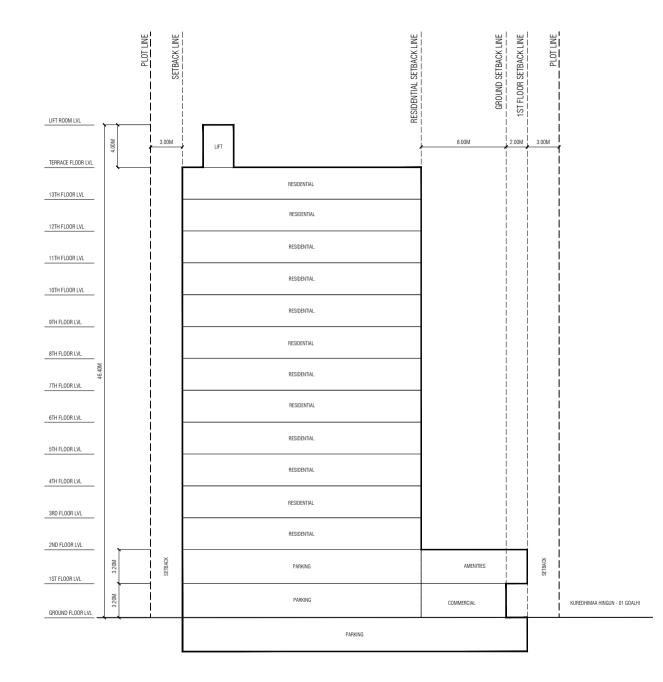
10710000	PLANNERS	SURVEYORS	
LOT 10322	Drawn by: Revised by:	Surveyed by: Revised by: Basith	تفسيد وفقادتده لايتاستد ودها
	Drawn date:	Surveyed date: Revised Date: 07th June 2023	
Drawing Name : Plot map Drawing Stage: Final map Scale: N.T.S	Checked by:	Checked by: Ali Sujau Approved by: Muhammad Ibraahim	Corporation Limited



HANDHUVAREE HINGUN

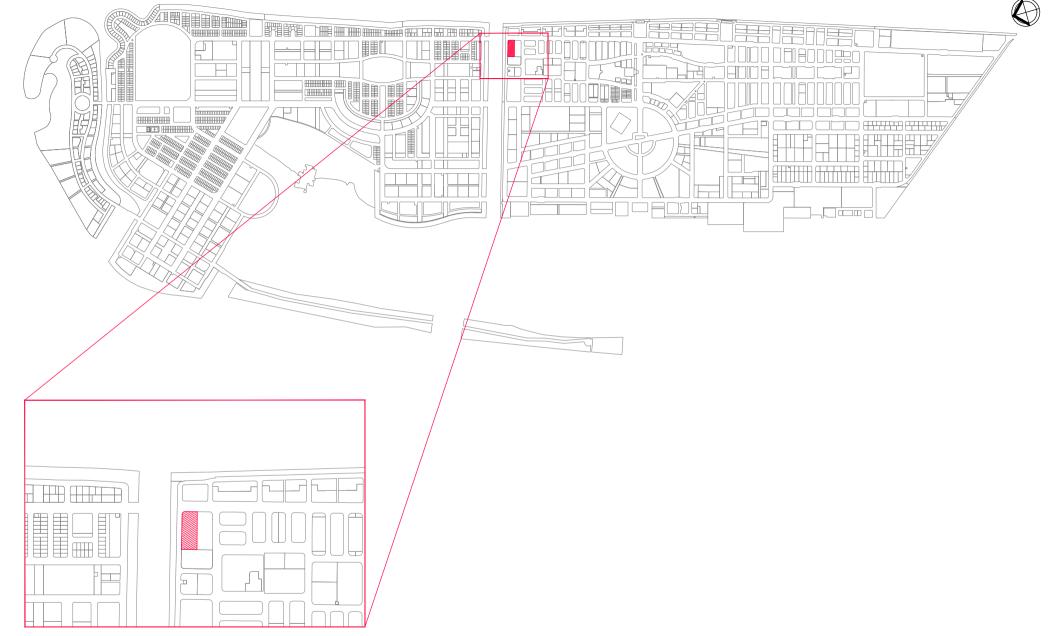
Lot Number	Description	Land Use	Plot Area	Foot Print	Gross Floor Area (G.F.A)	Plot Ratio (F.S.I)	Site Coverage	Floors / Max Height	Total No. of Units
10322	Luxury Housing	Mix-Residential	2,383.91 SQM	1,668.74 SQM	23,362.32 SQM	9.80	70%	14 Floors / 47m	06
10322	Luxury Housing	wix-Residential	25,660 SQFT	17,962 SQFT	251,470 SQFT	9.60	/0%	43m bldg + 4m Lift Machine Room	90

LOT 10322			PLANNERS	PLANNERS			
			Drawn by: Manha	Revised by: Manha	Surveyed by:	Revised by:	نترسرد. رفرژونده لازشند وربا
					Surveyed date:	Revised Date:	
Drawing Name : Setback Plan	Drawing Stage: Final map	Scale: N.T.S	Checked by: Shahid Ahmed W	AND TO T	Checked by:	Approved by:	Corporation Limited
	·			J. J.			

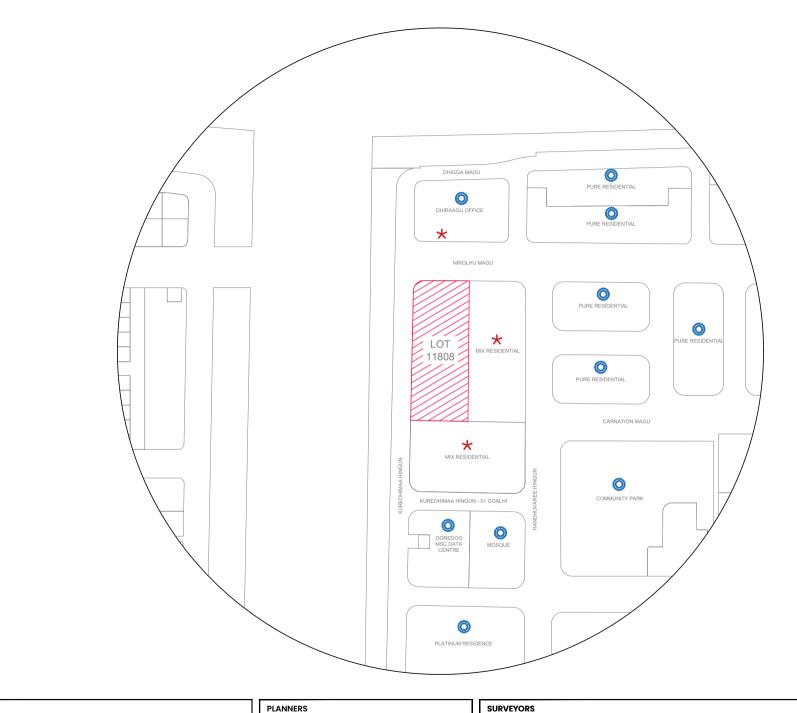


LOT 10322			PLANNERS	PLANNERS		SURVEYORS			
			Drawn by: Manha	Revised by: Manha	Surveyed by:	Revised by:			ندسباد، رووژونده کارترساند وروده محمد محمد
				Drawn date: 16th July 2023		Revised Date:			Urbanco Housing Development
Drawing Name : Conceptual Section Drawing Stage: Final map Scale: N.T.S		Checked by: Shahid Ahmed V	Waheed Jack Mar	Checked by:	Approved by:			Corporation Limited	
				July 1	-				





			PLANNERS		SURVEYORS			
	LOT 11808			Revised by:	Surveyed by:	Revised by: Basith		رندسرد بافوروندی تازیر عام بردی:
			Drawn date:	A -	Surveyed date:	Revised Date: 07th June 2023		
Drawing Name : Location map	Drawing Stage: Final map	Scale: N.T.S	Checked by:		Checked by: Ali Sujau	Approved by: Muhammad Ibraahim		Corporation Limited





O COMPLETED

LEGEND:

★ PROPOSED

LOT 11808

Drawing Name : Site Context Map

Drawing Stage: Final map

Scale: N.T.S

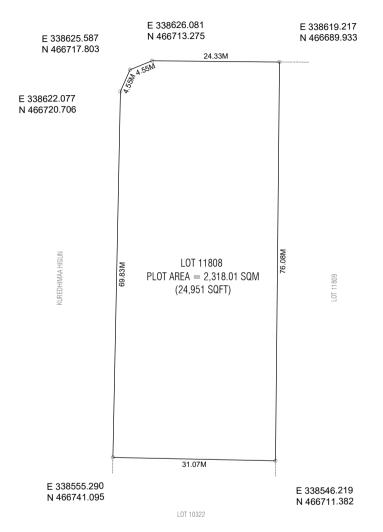
Drawn by: Manha

Drawn date: 03rd July 2023

Revised by: Surveyed by: Surveyed date: Checked by: Mohamed Razzan Abdulla Checked by:

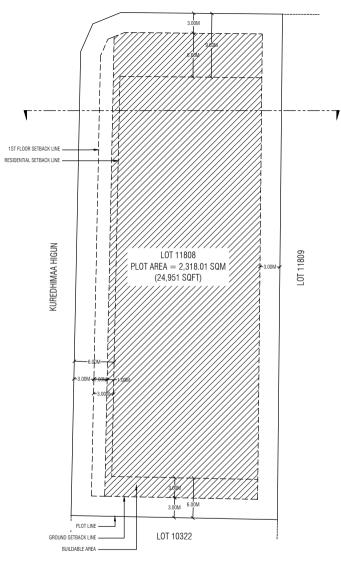
Revised by: Revised Date: Approved by:

NIROLHU MAGU



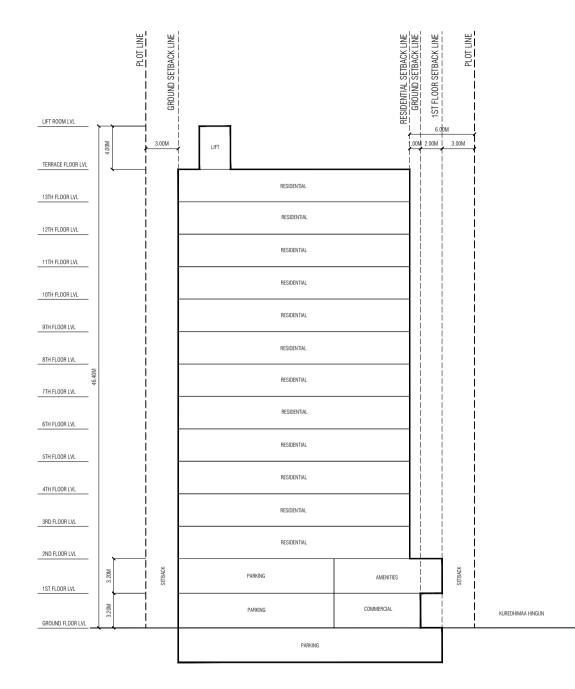
LOT 11808			PLANNERS		SURVEYORS		
			Drawn by: Ziya	Revised by:	Surveyed by:	Revised by: Basith	تشهرو بافتردده التشعد وديا
			Drawn date:	Drawn date:		Revised Date: 07th June 2023	
Drawing Name : Plot map	Drawing Stage: Final map	Scale: N.T.S	Checked by:	~	Checked by: Ali Sujau	Approved by: Muhammad Ibraahim	Corporation Limited
<b>-</b>	•	•				· · · · · · · · · · · · · · · · · · ·	

NIROLHU MAGU

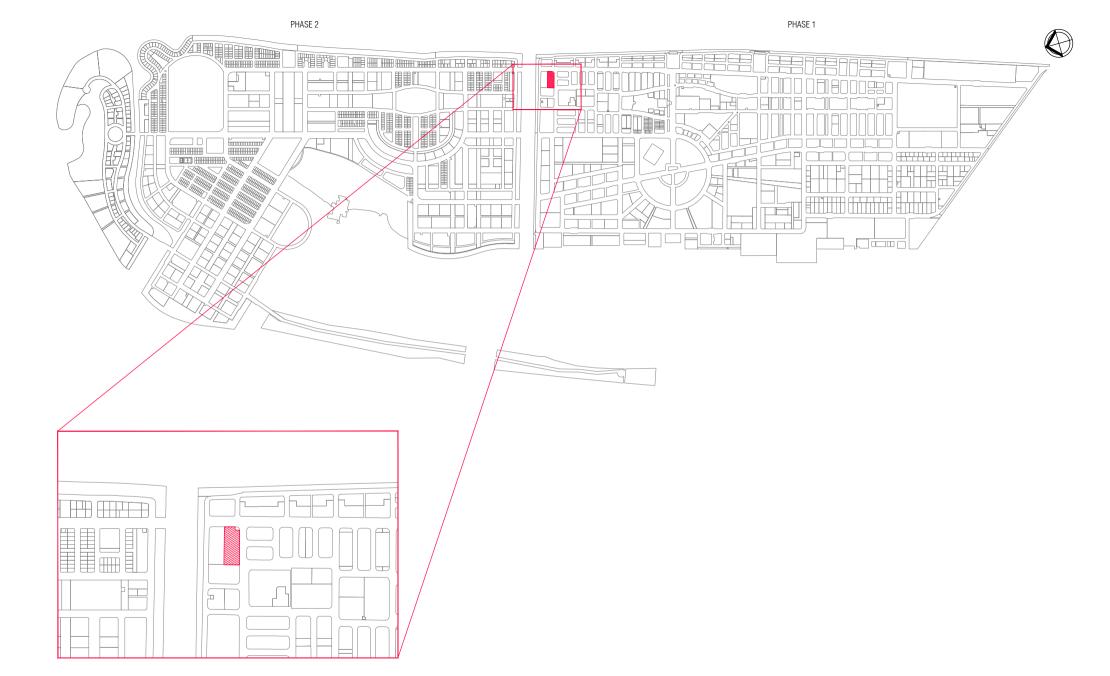


Lot Number	Description	Land Use	Plot Area	Foot Print	Gross Floor Area (G.F.A)	Plot Ratio (F.S.I)	Site Coverage	Floors / Max Height	Total No. of Units
11808	Luxury Housing Mix-Residential 2,318		2,318.01 SQM	1,622.61 SQM	22,716.50 SQM	9.80 70%		14 Floors / 47m	100
11000	Luxury Housing	Witx-Residential	24,951 SQFT	17,466 SQFT	244, 518 SQFT	9.80	10%	43m bldg + 4m Lift Machine Room	100

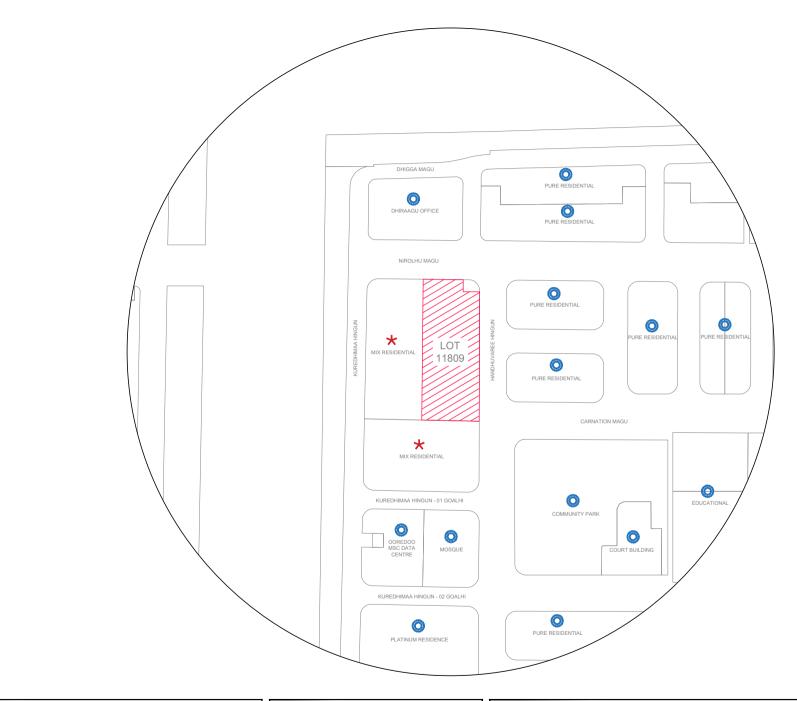
LOT 11808			PLANNERS		SURVEYORS			
			Drawn by: Manha	Revised by:	Surveyed by:	Revised by:		ندُسِرُد <sub>با</sub> فَوَرُدَمُ عُرُسُمُ مُرَدِّعُهُ مُرَدِّعُهُ وَرِيْ
				Drawn date: 03rd July 2023		Revised Date:		
Drawing Name : Setback Plan Drawing Stage: Final map Scale: N.T.S		Checked by: Shahid Ahmed Wo	aheed Jack France	Checked by:	Approved by:		Corporation Limited	
				The				



			PLANNERS	PLANNERS		SURVEYORS		
			Drawn by: Manha	Revised by: Manha	Surveyed by:	Revised by:		ندبود <sub>و</sub> وتاردوه كاروسهر ورود
			Drawn date: 16th July 2023		Surveyed date:	Revised Date:		Urbanco Housing Development
			Checked by: Shahid Ahmed W	raheed Jacot Ave	Checked by:	Approved by:		Corporation Limited
				A BAL				



LOT 11000			PLANNERS		SURVEYORS			
LOT 11809	DT 11809		Drawn by:	Revised by:	Surveyed by:	Revised by: Basith		ندْسِرْد بِخَرْدُوَمْعْ نَارُرْسَمْ مِرِغْ
			Drawn date:	1	Surveyed date:	Revised Date: 07th June 2023		Housing Development
Drawing Name : Location map	Drawing Stage: Final map	Scale: N.T.S	Checked by:		Checked by: Ali Sujau	Approved by: Muhammad Ibraahim		Corporation Limited



LEGEND:

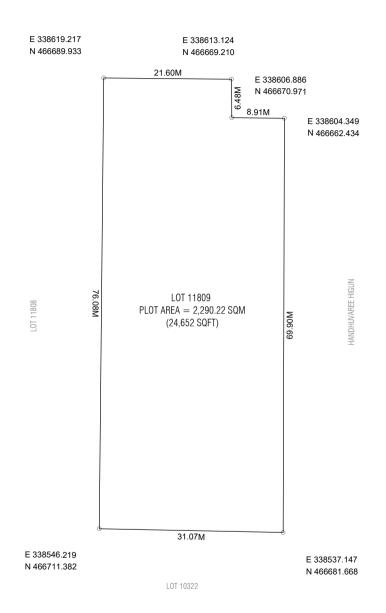
O COMPLETED

★ PROPOSED

107 11000	PLANNERS	SURVEYORS	
LOT 11809	Drawn by: Manha Revised by:	Surveyed by: Revised by:	ندسرد بافترونده كالاستد بوبغ
	Drawn date: 05th July 2023	Surveyed date: Revised Date:	
Drawing Name : Site Context Map Drawing Stage: Final map Scale: N.T.S	Checked by: Mohamed Razzan Abdulla	Checked by: Approved by:	Corporation Limited

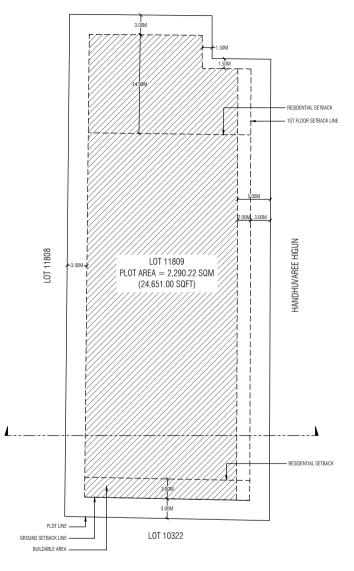
NIROLHU MAGU





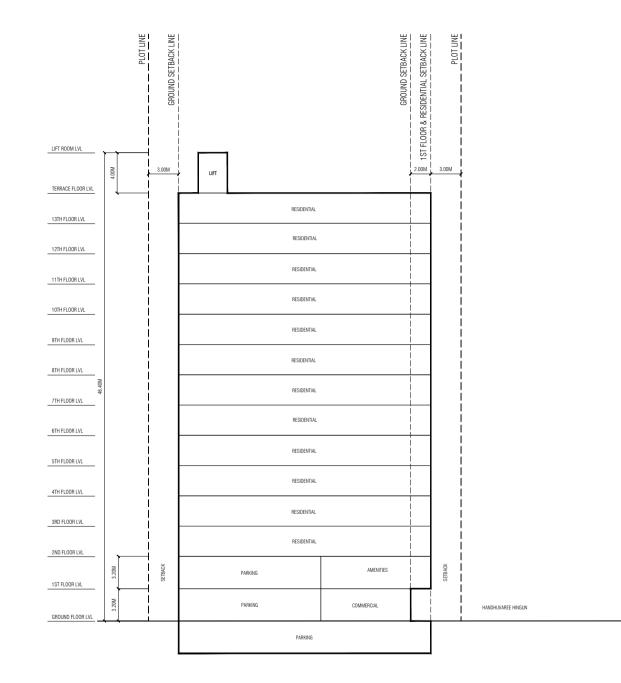
LOT 11000			PLANNERS		SURVEYORS			
LOT 11809			Drawn by:	Revised by:	Surveyed by:	Revised by: Basith		ندُسِرُد بِالْوَرْدَمَةِ كَارَتْسَمَرْ بِرِيْ
			Drawn date:	A -	Surveyed date:	Revised Date: 07th June 2023		Urbanco Housing Development
Drawing Name : Plot map	Drawing Stage: Final map	Scale: N.T.S	Checked by:	A A A A A A A A A A A A A A A A A A A	Checked by: Ali Sujau	Approved by: Muhammad Ibraahim		Corporation Limited

NIROLHU MAGU

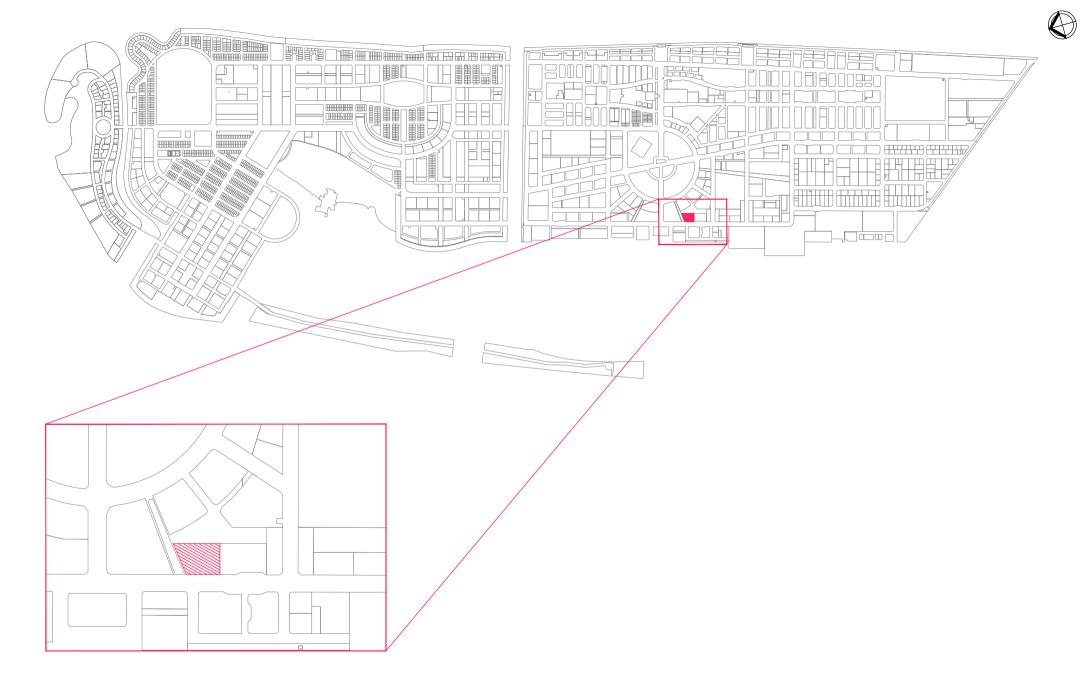


Lot Number	Description	Land Use	Plot Area	Foot Print	Gross Floor Area (G.F.A)	Plot Ratio (F.S.I)	Site Coverage	Floors / Max Height	Total No. of Units
11809	Luxury Housing Mix-Residential		2,290.22 SQM	1,603.15 SQM	22,444.16 SQM	9.80	70%	14 Floors / 47m	100
11609	Luxury Housing	wix-Residential	24,652 SQFT	17,256 SQFT	241,587 SQFT	9.80	/0%	43m bldg + 4m Lift Machine Room	100

LOT 11809			PLANNERS		SURVEYORS			
			Drawn by: Manha	Revised by:	Surveyed by:	Revised by:		دنېرو بووړودو ترومند ورود دنېرو بووړودو ترومند ورود
			Drawn date: 05th July 2023		Surveyed date:	Revised Date:		<b>Urbanco</b> Housing Development
Drawing Name : Setback Plan	Drawing Stage: Final map	Scale: N.T.S	Checked by: Shahid Ahmed W	raheed Jacotting	Checked by:	Approved by:	,	Corporation Limited
-	· · · · · · · · · · · · · · · · · · ·			AP-				



			PLANNERS		SURVEYORS			1
			Drawn by: Manha	Revised by: Manha	Surveyed by:	Revised by:		دلاسور وفروده الارساط وربا
			Drawn date: 16th July 2023		Surveyed date:	Revised Date:		
Drawing Name : Conceptual Section	Drawing Stage: Final map	Scale: N.T.S	Checked by: Shahid Ahmed W	laheed Jacotting	Checked by:	Approved by:		Corporation Limited
				Jet-				



LOT 11828 (mixed use)		PLANNERS		SUR	SURVEYORS			ľ	
		Drawn by: Naushad	Revised by:		rveyed by:	Revised by: Hassan Nadheem		ندُسِرْد بِدَوْرُدَمْعُ مُرَرَّسَمَرْ مِرِعْ	
		Drawn date: 12th July 2023	11	Surve	rveyed date:	Revised Date: 12th July 2023			
Drawing Name : Location map	Drawing Stage: Final map	Scale: N.T.S	Checked by: Shahid Ahmed V		Che	necked by: Ali Sujau	Approved by: Muhammad Ibraahim		Corporation Limited
	· · · ·			And a				-	



LEGEND:

O COMPLETED

ONGOING

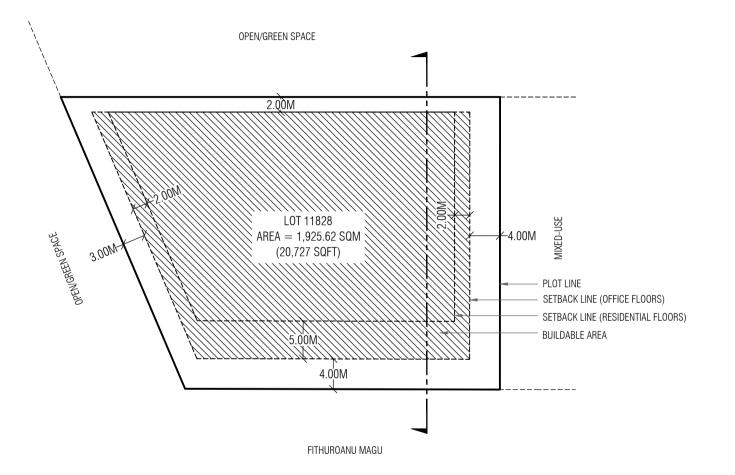
ALLOCATED

★ PROPOSED

LOT 11828			PLANNERS		SURVEYORS			
			Drawn by: Hananu Revised by: Surveyed by:		Revised by:	11 🧧	المسجد وفرود ولا المراجع ودا	
(MIXED-USE)		Drawn date: 12th July 2023		Surveyed date:	Revised date:			
Drawing Name: Site Context Plan	awing Name: Site Context Plan Drawing Stage: Final Map Scale: N.T.S		Checked by: Shahid Ahmed \	Waheed	Checked by:	Approved by:		Corporation Limited
				A Start				

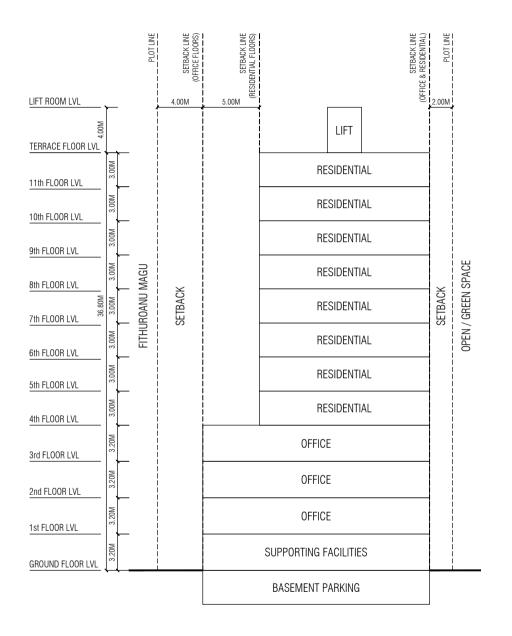


LOT 11828		PLANNERS		SURVEYORS			1	
		Drawn by: Naushad	Revised by:	Surveyed by:	Revised by: Hassan Nadheem		الأسلاد بالألاداة لألاحاد ودة ا	
(MIXED USE)	(MIXED USE)		Drawn date: 12th July 2023	1	Surveyed date:	Revised Date: 12th July 2023		Urbanco Housing Development
Drawing Name : Plot Map	Drawing Stage: Final map	Scale: N.T.S	Checked by: Shahid Ahmed W	Vaheed	Checked by: Ali Sujau	Approved by: Muhammad Ibraahim		Corporation Limited
<b>-</b>	•	· · · · · · · · · · · · · · · · · · ·		A A A		•		

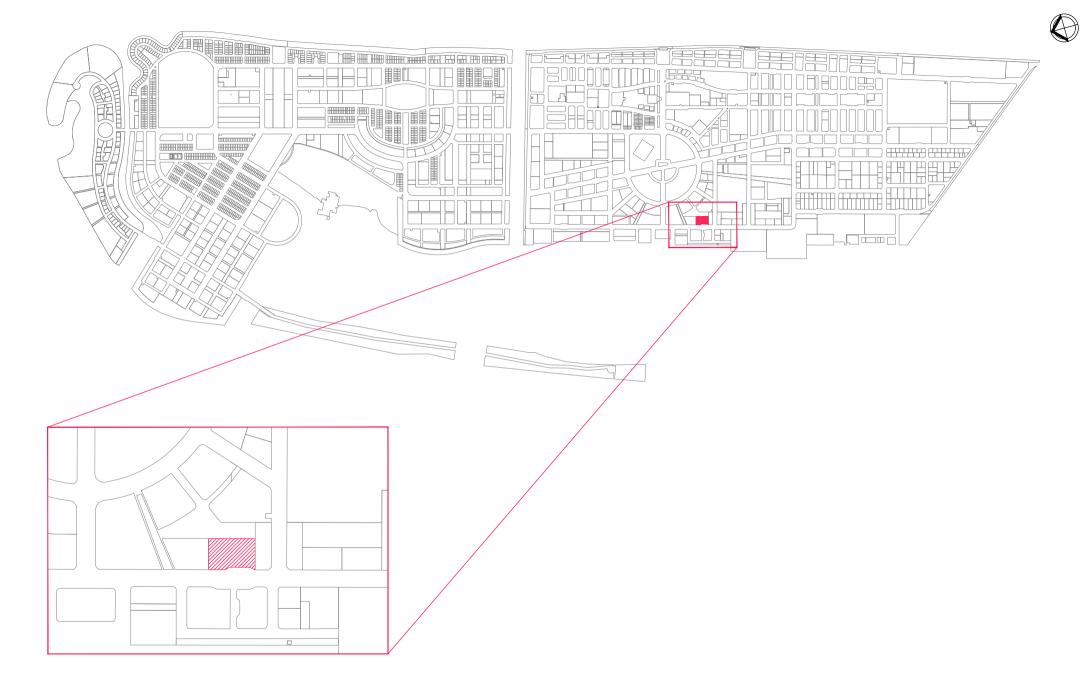


Lot Number	Description	Land Use	Plot Area	Foot Print	Gross Floor Area (G.F.A)	Supporting facilities G.F.A	Office G.F.A	Residential G.F.A	Plot Ratio (F.S.I)	Site Coverage	Floors / Max Height	Total No. of Apartments
11828	Luxury	Mixed Lice	1,925.62 SQM	1,347.93 SQM	13,479.34 SQM	1,347.93 SQM	4,043.80 SQM	8,087.60 SQM	7.00	70%	12 Floors / 40.8m	74
11020	Housing	Mived-lice	20,727 SQFT	14,509 SQFT	145,090 SQFT	14,509 SQFT	43,527 SQFT	87,054 SQFT	7.00	70%	36.8m bldg + 4m Lift Machine Room	/4

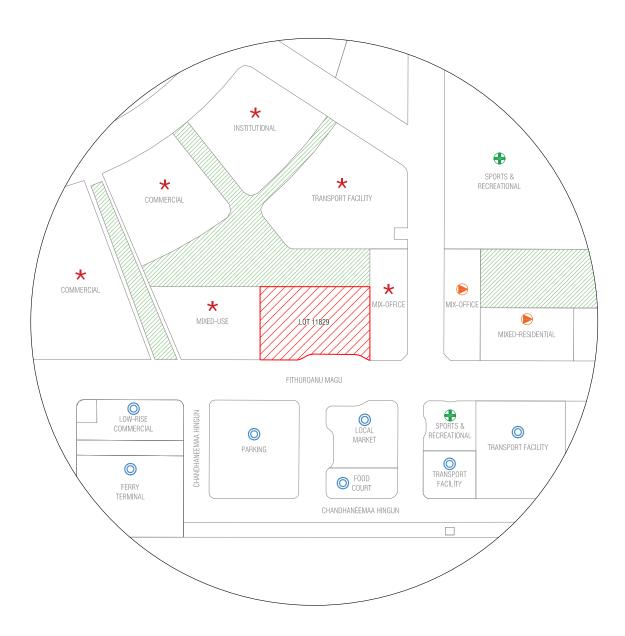
107 11020			PLANNERS		SURVEYORS				
LOT 11828 (mixed-use)			Drawn by: Hananu	Revised by:	Surveyed by:	Revised by:			ندسر بالمؤردين المرسية ورياد محمد معمد م
		Drawn date: 12th July 2023		Surveyed date:	Revised date:				
Drawing Name: Setback Plan	Drawing Stage: Final Map	Scale: N.T.S	Checked by: Shahid Ahmed	Waheed Japatrik	Checked by:	Approved by:			Corporation Limited
				And the second s					



LOT 11828 (mixed-use)		PLANNERS	SURVEYORS			
		Drawn by: Hananu Revised by:	Surveyed by:	Revised by:	تقسيد بافتردها كارتستد ووغا	
		Drawn date: 12th July 2023	Surveyed date:	Revised date:		
Drawing Name: Conceptual Section	Drawing Stage: Final Map	Scale: N.T.S	Checked by: Shahid Ahmed Waheed	Checked by:	Approved by:	Corporation Limited
	·	•				



LOT 11829		PLANNERS		SURVEYORS			
		Drawn by: Naushad	Revised by:	Surveyed by: Revised by: Hassan Nadheem	Revised by: Hassan Nadheem	الأسطر بالمؤردية لأركب بروية	
(MIXED USE)			Drawn date: 12th July 2023		Surveyed date:	Revised Date: 12th July 2023	Urbanco Housing Development
Drawing Name : Location map	Drawing Stage: Final map	Scale: N.T.S	Checked by: Shahid Ahmed Wo	aheed that the	Checked by: Ali Sujau	Approved by: Muhammad Ibraahim	Corporation Limited
				A-A			





O COMPLETED

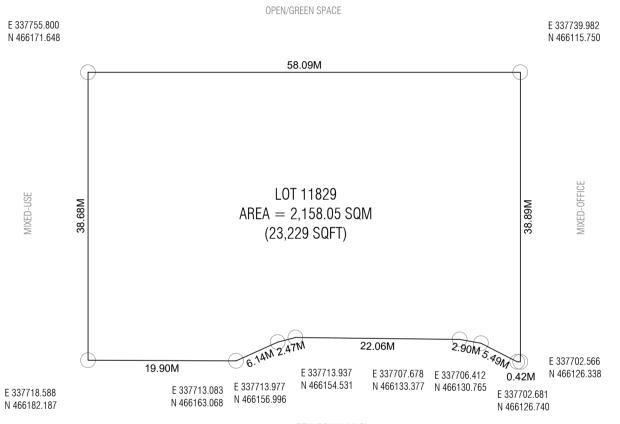
ONGOING

🕀 ALLOCATED

★ PROPOSED

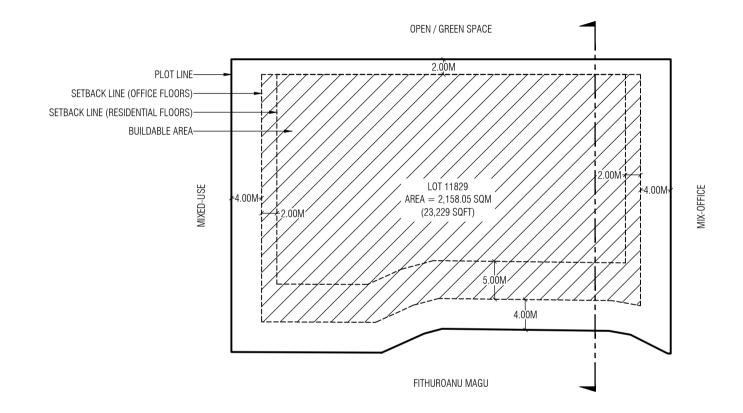
GREEN / OPEN SPACES

LOT 11829 (MIXED-USE)			PLANNERS		SURVEYORS		
			Drawn by: Naushad Revised by: Surveyed by:	Revised by:	دلسيلار والازداع كارتاسط يربغه		
			Drawn date: 12th July 2023		Surveyed date:	Revised date:	
Drawing Name: Site Context Plan	Drawing Stage: Final Map	Scale: N.T.S	Checked by: Shahid Ahmed Waheed		Checked by:	Approved by:	Corporation Limited
				A second			



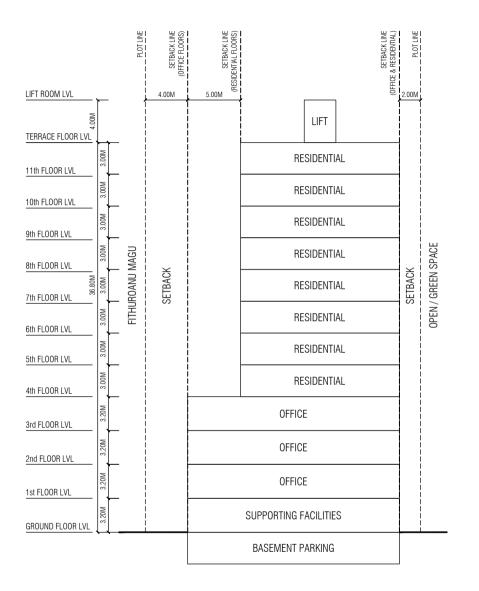
FITHUROANU MAGU

LOT 11829 (MIXED USE)		PLANNERS		SURVEYORS				
		Drawn by: Naushad	Revised by:	Surveyed by:	Revised by: Hassan Nadheem	تدسِمد وفرودده المرتبعة وديا		
		Drawn date: 12th July 2023		Surveyed date:	Revised Date: 12th July 2023			
Drawing Name : Plot Map	Drawing Stage: Final map	Scale: N.T.S	Checked by: Shahid Ahmed W	raheed hat the	Checked by: Ali Sujau	Approved by: Muhammad Ibraahim	Corporation Limited	
	•	•		A start	<u></u>	· · ·		



Lot Number	Description	Land Use	Plot Area	Foot Print	Gross Floor Area (G.F.A)	Supporting Facilities G.F.A	Office G.F.A	Residential G.F.A	Plot Ratio (F.S.I)	Site Coverage	Floors / Max Height	Total No. of Apartments
11829	Luxury	N.G	2,158.05 SQM	1,510.64 SQM	15,106.35 SQM	1,510.64 SQM	4,531.91 SQM	9,063.81 SQM	7.00	70%	12 Floors / 40.8m	86
11829	Housing	Mixed-Use	23,229 SQFT	16,260 SQFT	162, 603 SQFT	16, 260 SQFT	48,781 SQFT	97,562 SQFT	7.00	70%	36.8m bldg + 4m Lift Machine Room	00
						PLANNERS		s	JRVEYORS			

107 11020			PLANNERS		SURVEYORS			1
LOT 11829 (mixed-use)			Drawn by: Naushad	Revised by: Hananu	Surveyed by:	Revised by:		
			Drawn date: 12th July 2023		Surveyed date:	Revised date:		
Drawing Name: Setback Plan	Drawing Stage: Final Map	Scale: N.T.S	Checked by: Shahid Ahmed V	Waheed Jack Pro-	Checked by:	Approved by:		Corporation Limited
				A start		· · · ·		



107 11920			PLANNERS		SURVEYORS			
			Drawn by: Naushad	Revised by: Hananu	Surveyed by:	Revised by:	المرسراد بالمؤروم كالمرساط ورايا	
(MIXED-USE)			Drawn date: 12th July 2023		Surveyed date:	Revised date:		
Drawing Name: Conceptual Section	Drawing Stage: Final Map	Scale: N.T.S	Checked by: Shahid Ahmed \	Waheed Jack Trade	Checked by:	Approved by:	Corporation Limited	
	•			Jet -		·		

Development and Sale of Luxury Residential Buildings in Hulhumalé

6.4 Development Guideline – Lot 10322, Lot 11808 and Lot 11809

(Refer to Next Page)



and

urbanco



# Mixed-Residential (Luxury Housing) Development Guidelines

**Created by:** Urban Planning Department

Created on:

06<sup>th</sup> July 2023

Approved by:

Director, Urban Planning Department



# **Record of revisions**

#	Revision Approval Date	Version	Revisions made	Page number	Approved by	Decision Number
01	06 <sup>th</sup> July 2023	1.0	-	1-22	HoS, Urban Planning Department	-





### **Table of Contents**

1.	PLA	NNING GUIDELINES	4
1	.1		4
1	.2		5
1	.3	BUILDING HEIGHT, F.S.I AND SETBACK PLAN	5
1	.4	DEPTH OF FOUNDATION	6
1	.5	BOUNDARY WALL	7
1	.6	PARKING	7
1	.7	SERVICES	8
2.	DES	SIGN GUIDELINES	10
2	2.1		10
2	2.2	ACCESS & CIRCULATION	10
2	2.3	PUBLIC OPEN SPACES	11
2	2.4	PRIVATE OPEN SPACES	12
2	2.5		12
2	2.6	AMENITIES	15
2	2.7	RESIDENTIAL	15
2	2.8	PWD ACCESSIBILITY	19
2	2.9	STRUCTURAL AND CIVIL WORKS	21





#### 1. PLANNING GUIDELINES

#### **1.1 INTRODUCTION**

- 1.1.1 This section comprises planning and land use controls defined under these guidelines.
- 1.1.2 This guideline will be applicable to plots categorized and developed as 'Luxury Housing' in Hulhumalé.
- 1.1.3 Prior drawing and construction approvals need to be obtained from this corporation before the construction of any building in Hulhumalé.
- 1.1.4 Prior building permit for building use needs to be obtained from this corporation once the construction works have been completed for any such building.
- 1.1.5 Concept level drawings (site plan showing the surrounding context, floor plans, conceptual sections and elevations, and 3D model) and spatial layout showing the overall classifications and requirements of the development must be submitted to this corporation for comments before proceeding to the final architectural and structural drawings.
- 1.1.6 The final detail drawing approval and related construction approvals need to be obtained from this corporation before the construction of any building in Hulhumalé.
- 1.1.7 The final detail drawing set should be signed and stamped by a registered local architect/structural engineer.
- 1.1.8 Under these guidelines, a building is defined to be a constructed development that is not movable/ portable within a given plot and one that is finished using different materials and is constructed to a certain standard that is acceptable to this corporation.
- 1.1.9 A detailed breakdown with the list of spaces and the area allocated for the spaces must be provided at each stage of the submission.





#### **1.2 LAND USAGE**

- 1.2.1 These allocated land plots are for the construction of High-End Housing units whereby it is used mainly for residential usage.
- 1.2.2 If commercial spaces are proposed, it should be accommodated as follows:
  - 1.2.2.1 Commercial area must be limited to 30% of ground floor level. The rest of the area shall accommodate services, circulation & visitor parking.
- 1.2.3 First floor level should be allocated for all amenities and parking.
- 1.2.4 If a customer requests for design changes to accommodate for Persons with Disability (PWD), the developer should bring the necessary changes as per clause 2.7 of this document.
- 1.2.5 Terrace should be used as communal space/ storage of service tanks or components. (Residential usage on terrace is not allowed).
- 1.2.6 Based on the plot area, location & land use plan, buildings are subjected to additional facilities such as convenience stores, commercial spaces, additional support facilities and restrictions.
- 1.2.7 The building should accommodate the required vehicular parking given under section 1.6 of this document.
- 1.2.8 Following are prohibited uses of these dwellings:
  - 1.2.8.1 Any industrial use, any use where flammable materials are used, any use where the public is disturbed from loud noises, smell or dust generating and carrying activities, constructing godowns, etc.
  - 1.2.8.2 Café/restaurant outlets are strictly prohibited in this commercial stretch.

#### **1.3 BUILDING HEIGHT, F.S.I AND SETBACK PLAN**

1.3.1 Building setback is provided with the Development guideline drawing along with the building height



F.S.I is calculated as:

Floor Space Index (F.S.I)= Total area of the building Total area of the land

- 1.3.2 Following spaces will be excluded from GFA:
  - 1.3.2.1 Basement parking
  - 1.3.2.2 Terrace communal open areas
  - 1.3.2.3 Ramp dedicated for parking
  - 1.3.2.4 Open void
  - 1.3.2.5 Service duct
  - 1.3.2.6 Lift Void
  - 1.3.2.7 Stair void of the top floor
  - 1.3.2.8 Balconies extruding in to the setback area but within the balcony extrusion limit
- 1.3.3 The building height is subjective to the plot location, area of the plot and land usage. (Refer to guideline drawings for maximum building height, footprint and gross floor area).
- 1.3.4 No part of the building such as roof eaves, gutters, and door/window panels, etc. should be projected out into the road beyond the building setback line.
- 1.3.5 The setback area at ground level can be utilized for circulation or parking but should not be covered above at any level.
- 1.3.6 The minimum distance between two building blocks/towers in a single plot must be not less than 10m unless stated otherwise.
- 1.3.7 Any Plot with maximum height of 47m, must have obstruction lights installed and marked as per MCAA (Maldives Civil Aviation Authority) Air Safety Circular 139-5, Chapter 6. The circular is available from MCAA website.

#### **1.4 DEPTH OF FOUNDATION**

- 1.4.1 The depth of foundation for each building shall be determined by the structural engineer of the development.
- 1.4.2 The foundation protection method should be submitted with the final detail drawings.



- 1.4.3 An Environment Impact Assessment Report and Soil Inspection Report needs to be submitted with the detail drawings if:
  - 1.4.3.1 The foundation of the structure is deeper than 1.8m below natural ground level.
  - 1.4.3.2 The building height exceeds 31m from the natural ground level.

#### **1.5 BOUNDARY WALL**

- 1.5.1 Urban interaction is highly encouraged at street level to provide seamless integration of private and public space without compromising privacy and security.
- 1.5.2 If required, the developer may choose to have a boundary wall with perforation or demarcate the plot boundary with a natural green verge of maximum 1.2 meters.
- 1.5.3 A boundary wall of maximum 2 meters (from Natural Ground Level) is allowed on the rear and sides of the plot. In such a case, the solid portion of the wall is to be 1.2 meters in height with a perforation of up to 2 meters (from Natural Ground Level).

#### **1.6 PARKING**

- 1.6.1 Parking spaces should be designed to an international standard (standard referred should be mentioned).
- 1.6.2 All width of drive way and turning radius should be designed to an international standard (standard referred should be mentioned).
- 1.6.3 The specified amount of parking should be provided within the development site for both residents and visitors.
- 1.6.4 In order to achieve the number of parking, should it be required, second floor can also be utilized as parking.
- 1.6.5 Parking spaces should be appropriately sized for movement in and around and should cater for disability and wheelchair movement where considered necessary.
- 1.6.6 Basement parking is mandatory in all high-end housing developments.
- 1.6.7 Minimum clear height for basement should not be less than 2.4m (Clear height from the bottom of the beam)





- 1.6.8 Car parking shall be provided as per the following ratio:
  - 1.6.8.1 2 car parking slots for every 3 apartments.
  - 1.6.8.2 An additional 10% of the total number of parking must be allocated for visitor parking.
  - 1.6.8.3 3-5% of total number of car parking slots must be designed for people with disability (PWD).
  - 1.6.8.4 EV charging slots must be provided for 10% of car parking slots.
- 1.6.9 Motorbike parking shall be provided as per the following ratio:
  - 1.6.9.1 1 motorbike for each 1 bedroom, 2 bedroom & 2+1-bedroom apartment.
  - 1.6.9.2 2 motorbikes for each 3 bedroom, 3+1-bedroom apartment and above.
  - 1.6.9.3 An additional 10% of the total number of parking must be allocated for visitor parking.
  - 1.6.9.4 3-5% of total number of motorbike parking slots must be designed for people with disability (PWD).

1.6.9.5 EV charging slots must be provided for 10% of motor parking slots.

#### **1.7 SERVICES**

- 1.7.1 Consultation is to be done at concept level with service providers of electricity, plumbing, sewerage as to how these could be economically and sustainably incorporated into the development.,
- 1.7.2 If development is in Phase 2 developer must consult with GPON consultants as to how it could be economically and sustainably incorporated into the development
- 1.7.3 All developments should provide the GPON fiber cabling system for commercial and residential units. Refer to in-building cabling guidelines if the development is in Phase 2 of Hulhumalé.
- 1.7.4 Any space required by the relevant service provider for the installation or provision of a supporting facility (transformer, pump rooms, storage tanks, service stations, etc.) should be provided well within the given area for the development.



- 1.7.5 Dedicated utility space at either ground or first floor level should be provided for the provision and/or installation of relevant services as required.
- 1.7.6 The water quality should comply with the standards set forth by the Utility Regulatory Authority (URA) if proposed to use a private water supply.
- 1.7.7 Food & beverage outlets should adhere to all requirements set forth by the Food & Drug Authority relating to food storage/preparation/service & disposal.
- 1.7.8 An approved firefighting layout for the development should be obtained from Maldives National Defense Force (MNDF) Fire and Rescue Services.
- 1.7.9 The discharge of foul water should be to a sewer network approved by the relevant service provider.
- 1.7.10 The layout of each utility network within the development should generally be in accordance with the established practice of the relevant service provider.
- 1.7.11 The garbage collection area (away from common areas) with easy access should be provided at each floor level and a central collection area at the ground floor with ease of loading/unloading vehicular access.
- 1.7.12 A waste management plan is to be developed along with the waste management authority to minimize public intrusion and ease of access.
- 1.7.13 Any telecom-related infrastructure/equipment can be installed on the buildings with prior approval from HDC.
- 1.7.14 A minimum space of 1 SQFT from any three corners of the building rooftop shall be allocated to HDC for the installation of telecom poles.
- 1.7.15 A minimum space of 9 SQFT of the building rooftop shall be allocated to HDC for the installation of a telecom outdoor cabinet rack.
- 1.7.16 In-building wiring should adhere to all requirements set forth in HDC's Inbuilding wiring guideline if the development is in Phase 2 of Hulhumalé.
- 1.7.17 Optical Network Terminal (ONT) provisioning should be facilitated in each apartment with proper enclosure (recommended Height: 12", Width: 12", Depth: 4") including 1 (One) AC 220 power socket if the development is in Phase 2 of Hulhumalé.
- 1.7.18 A minimum space of 8sqft should be allocated within the equipment/server room for HDC's equipment rack.





### 2. **DESIGN GUIDELINES**

#### **2.1 INTRODUCTION**

2.1.1 This section will comprise design controls and requirements imposed for this development.

#### 2.2 ACCESS & CIRCULATION

- 2.2.1 A sheltered, safe, and convenient vehicular drop-off/pick-up area, with universal access should be provided to all dwellings, facilities & services within the plot.
- 2.2.2 Frontage of the site and pedestrian & vehicular access ways into the site should be designed & constructed by the developer. This includes but is not limited to the pathways, lighting, softscapes, hardscapes & urban furniture.
- 2.2.3 All circulation routes and entrances should be well defined and well lit. The entrance should be highlighted as well and should be welcoming for walk-in entrances.
- 2.2.4 An adequate number of elevators should be provided along with an elevator traffic analysis report justifying the number of elevators.
- 2.2.5 At least one elevator must be fire rated and must be able to accommodate a stretcher.
- 2.2.6 An adequate number of staircases should be proposed based on the MNDF fire protection guidelines.
- 2.2.7 Demarcate and provide appropriate lighting on pedestrian routes.
- 2.2.8 Disability access should be integrated at all pedestrian and vehicular drop off/ pick up points.
- 2.2.9 If shared pathways (for vehicles and pedestrians) are to be provided within the development, appropriate markings should be used to indicate pedestrian prominence over vehicles.
- 2.2.10 Any corridor or walkway with one way and two-way traffic should have a minimum width of 1250mm.
- 2.2.11 Where stepped access is unavoidable especially at ground floor level, the steps should be designed as suitable for physically impaired persons or wheelchair users.



Page **10** of **22** 



- 2.2.12 Any slope provided for vehicular access should be between 1:8 to 1:12 and with a firm and even surface.
- 2.2.13 Any slope provided for pedestrian/PWD access should be between 1:10 to 1:12 with railings and a firm & even surface.
- 2.2.14 Every storey of a building shall be provided with exit facilities for its occupant load.
- 2.2.15 Pedestrian linkages from one building to the other is highly encouraged within the development to promote connectivity and pedestrian interaction.
- 2.2.16 Vehicular pathways within the plot should be designed in a way that is safe, with minimum interruption to both pedestrian pathways and green verges within the plot and during ingress and egress.
- 2.2.17 Use scored, coloured, textured and/or similar paving that is distinguishable from the travel lane at the drop off area.
- 2.2.18 Illuminate all outdoor parking areas with illumination towards the paved areas only and not into any adjacent buildings.
- 2.2.19 Wherever parking is provided appropriate floor paint marking must be given.
- 2.2.20 Car parking size: 2.4m x 4.8m (100mm line thickness). Give an additional 300mm for the width of parking at every end.
- 2.2.21 Motorbike parking size: 2m x 1m (100mm line thickness)
- 2.2.22 Car parking spaces for people with disability: 3.4m x 4.8m with an adjacent minimum 2.4 m wide shared space for wheelchair transfers. (100mm line thickness)
- 2.2.23 Motorbike parking spaces for people with disability: 2m x 1.5m (100mm line thickness)

# **2.3 PUBLIC OPEN SPACES**

- 2.3.1 Public open spaces are defined as common spaces, such as but not limited to courtyards or terraces, within the building.
- 2.3.2 Access ways and public areas within the development shall be overlooked by dwellings or otherwise open to surveillance by residents.



- 2.3.3 Open space should generally be attractive and usable by different age groups. Undefined areas, badly shaped, fragmented, or unusable spaces which are difficult to maintain should be avoided.
- 2.3.4 A children's play area is to be provided within the development.
- 2.3.5 If landscaping is provided, either soft or hard (or both) at common areas, materials with good resistance to vandalism, non-slip and low maintenance should be chosen.
- 2.3.6 Communal green space is to be provided within the development not less than the ratio at 1:1 of the building footprint.

## 2.4 PRIVATE OPEN SPACES

- 2.4.1 Private spaces are defined as open spaces such as balconies or terraces only accessible through residential units.
- 2.4.2 All dwellings should be provided with private open space /balcony, adjacent to the main living area.
- 2.4.3 The private open space/balcony can be used as or together with a drying area which should be screened from public view.
- 2.4.4 Minimum size for private open space/balcony should be as given under section 2.6.15 2.6.17 of this guideline

#### 2.5 COMMERCIAL

- 2.5.1 If commercial area is provided as per clause 1.2.2 of this document, it should adhere to all following guidelines.
- 2.5.2 Minimum size for commercial units to be 450-600sqft.
- 2.5.3 Maintain consistency in the allocated commercial space. Ideally a rectangular floor plan for both floors with relatively equal unit depth.
- 2.5.4 A separate shaded drop off/pick up must be provided for commercial zone.



Page **12** of **22** 



- 2.5.5 A separate shaded drop off/pick up must be provided for loading & unloading purposes along with the following;
  - 2.5.5.1 The ingress & egress for the designated location should be from the commercial side.

2.5.5.2 The designated location should be at the side of commercial front.

- 2.5.6 Partition walls of commercial units shall be basic standard blockwork of minimum 100mm thickness and shall be finished as per guidance document.
- 2.5.7 All commercial unit entrances and access to corridors should accommodate a PWD access.
- 2.5.8 PWD access designs of ramps, corridors, walkways etc should not limit commercial unit size allocation, where applicable.
- 2.5.9 CCTV systems along with the cables are to be provided at all common areas.
- 2.5.10 CCTV server location to be provided in the drawing. CCTV server location should be shown ideally in a utility room/ enclosed room in a secure location
- 2.5.11 Commercial unit façade walls will not be required.
- 2.5.12 Corner commercial units should be designed to accommodate a curved glass facade finish for corner plots and a glass façade design to be incorporated to side walls of the corner plots, where applicable.
- 2.5.13 Drainage must be provided where needed in all corridors and any other open spaces.
- 2.5.14 Distribution box to be provided in each unit including a separate meter for each unit.
- 2.5.15 Electrical main panel for commercial units should be provided separately with easy access to commercial area management or maintenance team. Adequate size of cable trench or duct should be provided for cable entry.



- 2.5.16 The main panel board and transformer (It should be noted that the developer does not require to have a transformer in Phase 2 Developments, but should include one in Phase 1 developments if load capacity exceeds as per STELCO guidelines) should have 25% excess capacity in addition to the required capacity in terms of Amp.
- 2.5.17 Water connection points and sewerage provisions shall be provided for each commercial unit.
- 2.5.18 Grease traps must be provided to the development according to MWSC requirement.
- 2.5.19 Adequate size of grease trap shall be provided considering 50% of commercial area would have oil-based activities. This grease trap shall be in accordance to MWSC requirement.
- 2.5.20 Adequate lighting that achieves average lux levels must be provided at all common areas such as corridors, elevator lobby, stairs, etc.
- 2.5.21 All common areas, such as lift lobby, corridors, walkways & public toilets should be fully finished by the developer.
- 2.5.22 All balconies, terraces, and where applicable railings should be provided at a minimum height of 1.2m.,
- 2.5.23 All units should have adequate electricity capacity and provisions.
- 2.5.24 AC provisions should be given to all commercial units.
- 2.5.25 A universal PWD toilet should be provided together with separate one male and one female toilets.
- 2.5.26 If a commercial lobby is designed, the area should:
  - 2.5.26.1 Designed to guide customer traffic flow to all the units equally
  - 2.5.26.2 To be near or accommodate ease of access to commercial drop off zone, toilet, lift & staircase provision
- 2.5.27 50% of commercial units should have provisions for toilets
- 2.5.28 Considering all commercial units would be supplied with split AC's. Area for AC outdoor unit should be provided within 15m from the indoor unit. The pipes and ducts should not interfere or cross through other commercial areas/units. AC outdoor unit should be easily accessible from

commercial area without the need to enter through commercial unit (via common area or corridor). Furthermore, the access for said space should be provided from the commercial side.

- 2.5.29 GPON fiber cables should be provided for all units for all Phase 2 developments.
- 2.5.30 Provide space for a janitorial/utility room
- 2.5.31 Allocate separate garbage area for all commercial units for Organic waste of minimum 60sqft area, with water connection and drainage for cleaning.
  - 2.5.31.1 The designated location should be at the side\behind commercial front.
  - 2.5.31.2 The ingress & egress for the designated garbage collection location should be from the commercial side.
  - 2.5.31.3 The space should provide provision for proper ventilation (mechanical ventilation preferably in order to deter odor emissions)

#### **2.6 AMENITIES**

- 2.6.1 24/7 security and concierge services should be provided.
- 2.6.2 The spaces mentioned below should be provided within the building.
  - 2.6.2.1 Community room with minimum of 30-person capacity
  - 2.6.2.2 A fitness centre
  - 2.6.2.3 An outdoor swimming pool
  - 2.6.2.4 Children's play area

#### **2.7 RESIDENTIAL**

- 2.7.1 All corridors within the building should have a minimum width of 1200mm
- 2.7.2 Main entrance of all residential units must have a minimum width of 900mm

Page **15** of **22** 

- 2.7.3 The pedestrian approach towards the entrance of units should be wide enough for two-way traffic and the main entrance of the dwelling at a minimum width of 900mm.
- 2.7.4 Weather-resistant non-slip material should be provided where necessary.
- 2.7.5 Adequate lighting should be provided to all residential units.
- 2.7.6 Design and layout should make use of natural daylight as much as possible to encourage minimum use of electrical lighting.
- 2.7.7 Opening panels of windows, above ground floor level, should be at a minimum height of 1000mm above the internal floor finish level and any opening below 1000mm should be protected with a safety railing.
- 2.7.8 Private open spaces/balconies should have a minimum clear width of 1000mm.
- 2.7.9 Glazing used for doors and windows should be safe and with a nominal thickness proportionate to the area of the panel as per British Standard or equivalent.
- 2.7.10 Wherever a railing is provided, it should be safe for all occupants, especially for children, with a minimum distance of 125mm openings between the railing members where applicable.
- 2.7.11 Additional safety measures, to minimize the risk of falling over, should be taken if horizontal railings are to be provided.
- 2.7.12 Floor finishes in wet areas should be provided with slip-resistant surfaces.
- 2.7.13 Every dwelling should be connected to electricity and GPON networks.
- 2.7.14 Every dwelling should be provided with an adequate pressure of water for domestic use as per the service providers' requirements.
- 2.7.15 All units must have dedicated and adequate spaces/ledges for AC outdoor units, which must be properly screened from public view.



Page **16** of **22** 



# 2.7.16 2+1 Bedroom Apartment (2-bedrooms apartment with a maid room)

- 2.7.16.1 Minimum area 1000 ft<sup>2</sup> / 92.90<sup>2</sup> (carpet area)
- 2.7.16.2 SPACE ALLOCATION & SPECIFICATIONS

#### **Sitting Room**

- The minimum area for Sitting/Living shall be 130 SQFT (12.08SQM).
- Minimum clear height (Floor to ceiling height) for Sitting/Living area shall be 2.7m.

#### Dining & Kitchen

- The minimum area shall be 140 ft<sup>2</sup> (13.01 m<sup>2</sup>)
- Minimum clear height (Floor to ceiling height) for kitchen & dining area shall be minimum 2.7m from slab bottom to floor finish

#### Laundry

- Laundry/Washing space shall be provided to accommodate 1 washing machine (0.36sqm) & drying area with adequate sunlight.
- The minimum clear height (Floor to ceiling height) shall be 2.7m.

#### Balcony

- The minimum railing/ parapet wall height shall be 1.2m.
- The minimum width of the balcony shall be 1m (1000mm).

#### Bedroom

- The minimum size of the Master bedroom shall be 144 SQFT (14.86 SQM).
- The minimum size of the other bedroom shall be 120 SQFT (12.08 SQM).
- Minimum clear height (Floor to ceiling) for all areas (except toilets) shall be 2.7m.



## Toilets

- The minimum size of the master bedroom toilet shall be 32 SQFT (2.97 SQM)
- The minimum size of other bedroom toilets shall be 28 SQF (2.60 SQM)
- Minimum clear height (Floor to ceiling height) for toilets shall be 2.4m

## Maid Room

- Minimum room area 56 SQFT / 5.20 SQM.
- Minimum toilet area 24 SQFT / 2.23 SQM.

# 2.7.17 3+1 Bedroom Apartment (3-bedroom apartment with a maid room)

- 2.7.17.1 Minimum area 1300 ft<sup>2</sup> / 120.77m<sup>2</sup> (carpet area)
- 2.7.17.2 SPACE ALLOCATION & SPECIFICATIONS

### **Sitting Room**

- The minimum area for Sitting/Living shall be 180 SQFT (14.86 SQM).
- Minimum clear height (Floor to ceiling height) for Sitting/Living area shall be 2.7m.

# Dining & Kitchen

- The minimum area shall be 190 ft<sup>2</sup> (15.79 m<sup>2</sup>)
- Minimum clear height (Floor to ceiling height) for kitchen & dining area shall be minimum 2.7m from slab bottom to floor finish.

# Laundry

- Laundry/Washing space shall be provided to accommodate 1 washing machine (0.36sqm) & drying area with adequate sunlight.
- The minimum clear height (Floor to ceiling height) shall be 2.7m.



#### Balcony

- The minimum railing/ parapet wall height shall be 1.2m.
- The minimum width of the balcony shall be 1m (1000mm).

#### Bedroom

- The minimum size of the Master bedroom shall be 144 SQFT (14.86 SQM).
- The minimum size of the other bedroom shall be 120 SQFT (12.08 SQM).
- Minimum clear height (Floor to ceiling) for all areas (except toilets) shall be 2.7m.

#### Toilets

- The minimum size of the master bedroom toilet shall be 32 SQFT (2.97 SQM)
- The minimum size of other bedroom toilets shall be 28 SQF (2.60 SQM)
- Minimum clear height (Floor to ceiling height) for toilets shall be 2.4m.

#### Maid Room

- Minimum room area 56 SQFT / 5.20 SQM.
- Minimum toilet area 24 SQFT / 2.23 SQM.

#### 2.8 PWD ACCESSIBILITY

- 2.8.1 If the tenant requires the residential unit to be designed for PWD, then the following aspects should be included.
- 2.8.2 Entrances
  - 2.8.2.1 Easy accessibility between internal and external spaces, and between internal spaces, provides a safe transit point for people with limited mobility and people who use a wheelchair.
  - 2.8.2.2 Guidelines to consider:



- a) Entrance to apartment, common spaces, at least 1 apartment and en suite must be a minimum 850mm (clear).
- b) Minimum 1500mm diameter circle should be given to allow for easy maneuverability.
- c) Provide even, non-slip surfaces.
- d) Provide ramped access for ease of dealing with more than one level and for easy entry from external to internal spaces.
- e) Provide lighting for safety and security.
- f) Install sounding devices, such as a doorbell, to identify visitors.
- 2.8.3 Indoor circulation
  - 2.8.3.1 Circulation through different spaces must be well planned for easy maneuverability, especially for people with limited mobility and people who use a wheelchair.
  - 2.8.3.2 Incorporate spaces wide enough for wheelchair access.
  - 2.8.3.3 Ensure door handles are lever handles.
- 2.8.4 Bathrooms and toilets
  - 2.8.4.1 At least 1 en suite should be designed and furnished for maximum comfort and ease of use.
  - 2.8.4.2 The en suite should be designed so that a clearance of 1500mm diameter circle is given to allow for easy maneuverability.
  - 2.8.4.3 The following aspects should be included in at least 1 bathroom of allocated PWD units.
    - a) Minimum 850 mm width door, preferably opening out or sliding.
    - b) Sufficient space for people using wheelchairs or other assistive devices.
    - c) Adequate handrails and grab bars to assist people to get to and from a wheelchair and to assist people with reduced strength.
    - d) Security and privacy feature so users can easily close and lock the bathroom or toilet door.



- e) Toilets with a minimum dimension of 1.6 m x 2.4 m, or 2.0 m x
  2.7 m if a shower is included and with an in-swinging door.
- f) Toilets located against the wall diagonal from the entry door.
- g) Firmly fixed-grip rail next to the WC, 800 mm high.
- h) Accessories, such as mirrors and towel rails, 900 mm to 1.1 m high.
- i) Firmly fixed washbasin to the wall at a height of between 800 mm to 850 mm.
- j) Single-lever taps.
- k) Drop-down or removable shower seat in the shower.

## 2.8.5 Kitchens

- 2.8.5.1 Provide work surfaces at a comfortable height for people using wheelchairs.
- 2.8.5.2 Provide ease of access to the opening and closing of windows and doors.
- 2.8.6 Bedroom & living room
  - 2.8.6.1 At least one bedroom should be designed and furnished for maximum comfort.
  - 2.8.6.2 A clearance of 1500mm diameter circle must be provided to allow for easy maneuverability.
  - 2.8.6.3 Entrance door should be a minimum 850mm (clear).
  - 2.8.6.4 Provide lighting for safety and security.
- 2.8.7 Ensure that all aspect of the building complies with the Maldives Disability Act.

# 2.9 STRUCTURAL AND CIVIL WORKS

- 2.9.1 The designed lifespan of the main structure should be a minimum of 50 years.
- 2.9.2 The structural design must be done in accordance with British standards or any superseded European standard (Eurocode). The developer must

include a local registered engineer during the design process and should get the drawings stamped by an accredited structural checker.

- 2.9.3 Necessary standards for construction to ensure the quality of workmanship and site safety during construction should be followed.
- 2.9.4 At the concept stage as a deliverable, the developer should propose a structural system/material as well as the proposed methodology brief with the above-mentioned standards.

NOTE: In addition to this, please refer to the relevant guideline drawings.



Development and Sale of Luxury Residential Buildings in Hulhumalé

#### 6.5 Development Guidelines – Lot 11828 and Lot 11829

(Refer to Next Page)



Ca.

50

urbanco



# Mixed-Use (Luxury Housing) Development Guidelines

**Created by:** Urban Planning Department

Created on: 13<sup>th</sup> July 2023

Approved by: Director, Urban Planning Department



# **Record of revisions**

#	Revision Approval Date	Version	<b>Revisions made</b>	Page number	Approved by	Decision Number
01	-	1.0	-	1-23	HoS/HoD, Urban Planning Department	-





# **Table of Contents**

PLANNING GUIDELINES	4
	4
	4
BUILDING HEIGHT, F.S.I AND SETBACK PLAN	5
DEPTH OF FOUNDATION	6
BOUNDARY WALL	7
PARKING	7
SERVICES	8
DESIGN GUIDELINES	10
	10
ACCESS & CIRCULATION	10
OFFICE	11
RESIDENTIAL	12
AMENITIES	15
PWD ACCESSIBILITY	
STRUCTURAL AND CIVIL WORKS	18
	18
PRIVATE OPEN SPACES	18
0 GENERAL REQUIREMENTS	19
	INTRODUCTION





#### **1. PLANNING GUIDELINES**

#### **1.1 INTRODUCTION**

- 1.1.1 This section comprises planning and land use controls defined under these guidelines.
- 1.1.2 This guideline will be applicable to the land plots allocated for a mixeduse development in Hulhumalé.
- 1.1.3 Prior drawing and construction approvals need to be obtained from this corporation before the construction of any building in Hulhumalé.
- 1.1.4 Prior building permit for building use needs to be obtained from this corporation once the construction works have been completed for any such building.
- 1.1.5 Concept level drawings (site plan showing the surrounding context, floor plans, conceptual sections and elevations, and 3D model) and spatial layout showing the overall classifications and requirements of the development must be submitted to this corporation for comments before proceeding to the final architectural and structural drawings.
- 1.1.6 The final detail drawing approval and related construction approvals need to be obtained from this corporation before the construction of any building in Hulhumalé.
- 1.1.7 The final detail drawing set should be signed and stamped by a registered local architect/structural engineer.
- 1.1.8 Under these guidelines, a building is defined to be a constructed development that is not movable/ portable within a given plot and one that is finished using different materials and is constructed to a certain standard that is acceptable to this corporation.
- 1.1.9 A detailed breakdown with the list of spaces and the area allocated for the spaces must be provided at each stage of the submission.

#### **1.2 LAND USAGE**

- 1.2.1 The allocated land plot is for mixed-use whereby it will be used for construction of office and High-end housing units.
- 1.2.2 Ground floor should be allocated for parking & supporting amenities only. Any other use is prohibited in ground floor level.
- 1.2.3 Office spaces should be accommodated as follows:

- 1.2.3.1 First, second and third floors should be allocated as office spaces.
- 1.2.3.2 The area allocated for office use should not be compromised for other purposes.
- 1.2.4 Residential spaces should be accommodated as follows:
  - 1.2.4.1 From the fourth floor to the eleventh floor should be allocated to residential use and amenities.
  - 1.2.4.2 The area allocated for residential use should not be compromised for other purposes.
- 1.2.5 The supporting facilities that will be included are:
  - 1.2.5.1 Residential & office Lobbies
  - 1.2.5.2 Security post
  - 1.2.5.3 Parking
  - 1.2.5.4 Utility/ services-related spaces
  - 1.2.5.5 Maintenance & storerooms
  - 1.2.5.6 Waste collection areas
  - 1.2.5.7 Toilets
  - 1.2.5.8 Prayer rooms etc.
- 1.2.6 If a customer requests for design changes to accommodate for people with disability (PWD), the developer should bring the necessary changes as per clause 2.8 of this document.
- 1.2.7 Terrace should be used as communal space/ storage of service tanks or components. (Residential usage on terrace is not allowed).
- 1.2.8 The building should accommodate the required vehicular parking given under section 1.6 of this document.
- 1.2.9 Any other land use apart from the mentioned land uses is prohibited in the allocated land plot.

#### **1.3 BUILDING HEIGHT, F.S.I AND SETBACK PLAN**

1.3.1 The building floor space index (F.S.I) is provided in the guideline drawings along with building setback lines.

F.S.I is calculated as:

Floor Space Index (F.S.I)= Total area of the building Total area of the land

1.3.2 The following spaces will be excluded from GFA:



- 1.3.2.1 Basement parking
- 1.3.2.2 Terrace communal open areas
- 1.3.2.3 Ramp dedicated for parking
- 1.3.2.4 Open void
- 1.3.2.5 Service duct
- 1.3.2.6 Lift Void
- 1.3.2.7 Stair void of the top floor
- 1.3.2.8 Balconies extruding into the setback area but within the balcony extrusion limit
- 1.3.3 The building height is subjective to the plot location, area of the plot, and land usage. (Refer to guideline drawings for maximum building height, footprint, and gross floor area).
- 1.3.4 The minimum height between the finished floor level to slab/ ceiling soffit level is 2.7 meters.
- 1.3.5 No part of the building should be projected out beyond the building setback line.
- 1.3.6 The setback area at ground level can be utilized for circulation or parking but should not be covered above at any level.
- 1.3.7 The minimum distance between two building blocks/towers in a single plot must be not less than 10 meters unless stated otherwise.
- 1.3.8 Any development with a maximum height of 47 meters must have obstruction lights installed and marked as per MCAA (Maldives Civil Aviation Authority) Air Safety Circular 139-5, Chapter 6. The circular is available from the MCAA website.

#### **1.4 DEPTH OF FOUNDATION**

- 1.4.1 The depth of the foundation will depend on structural integrity, and it will be decided by the structural engineer.
- 1.4.2 The foundation protection method should be submitted with the final detailed drawings.
- 1.4.3 An Environment Impact Assessment Report and Soil Inspection Report needs to be submitted with the detailed drawings if:
  - 1.4.3.1 The foundation depth is 2 meters or deeper from the natural ground level.

1.4.3.2 The building height exceeds 31 meters from the natural ground level.

### **1.5 BOUNDARY WALL**

- 1.5.1 A boundary wall or fence is not allowed on the road-facing side of the development to promote urban interaction at the street level.
- 1.5.2 If required, the developer may choose to have a boundary wall with perforation or demarcate the plot boundary with a green verge of a maximum of 1.2 meters.
- 1.5.3 A boundary wall of a maximum of 2 meters (from natural ground level) is allowed on the rear and sides of the plot. In such a case, the solid portion of the wall is to be 1.2 meters in height with a perforation of up to 2 meters (from natural ground level).

## **1.6 PARKING**

- 1.6.1 Parking spaces should be designed to an international standard (the standard referred to should be mentioned).
- 1.6.2 All widths of the driveway and turning radius should be designed to an international standard (the standard referred to should be mentioned).
- 1.6.3 The specified amount of parking should be provided within the development site for office staff, residents, and visitors.
- 1.6.4 Basement parking is mandatory in all high-end housing developments.
- 1.6.5 Minimum clear height for the basement should not be less than 2.4 meters (clear height from the bottom of the beam).
- 1.6.6 Car parking size: 2.4m x 4.8m (100mm line thickness). Give an additional 300mm for the width of parking at every end.
- 1.6.7 Motorbike parking size: 2m x 1m (100mm line thickness).
- 1.6.8 Car parking spaces for people with disability (PWD): 3.4m x 4.8m with an adjacent minimum 2.4m wide shared space for wheelchair transfers (100mm line thickness).
- 1.6.9 Motorbike parking spaces for people with disability (PWD): 2m x 1.5m (100mm line thickness).
- 1.6.10 The development should accommodate a minimum vehicle parking of the following ratio depending on the usage:
   1.6.10.1 Office

- 1.6.10.1.1 1 car parking for every 250m<sup>2</sup> of office GFA
- 1.6.10.1.2 1 motorcycle parking for every 60m<sup>2</sup> of office GFA
- 1.6.10.2 Luxury Apartments
  - 1.6.10.2.1 2 car parking per every 3 apartments
  - 1.6.10.2.2 1 motorbike for each 1 bedroom, 2 bedroom & 2+1bedroom apartment.
  - 1.6.10.2.3 2 motorbikes for each 3 bedroom, 3+1-bedroom apartment and above.
- 1.6.11 2% of total parking slots must be designed for people with disability (PWD).
- 1.6.12 A minimum of 10% of total parking slots must be allocated for visitor parking.
- 1.6.13 A minimum of 10% of total parking slots must be allocated for EV charging.
- 1.6.14 A parking calculation/justification must be submitted along with the drawing submission at all stages.
- 1.6.15 Parking spaces should be appropriately sized for movement in and around and should cater to people with disabilities and wheelchair users, where considered necessary.
- 1.6.16 The entrance to the parking area should have a sufficient opening for easy entry and exit simultaneously.

#### **1.7 SERVICES**

- 1.7.1 It is recommended that consultation be done with service providers such as electricity, plumbing, sewerage, telecommunications, air conditioning, and cable TV, as to how these could be incorporated practically, economically, and sustainably into the development.
- 1.7.2 Any space required by the relevant service provider for the installation or provision of a supporting facility (transformer, pump rooms, storage tanks, service stations, etc.) should be provided well within the given area for the development.
- 1.7.3 Dedicated utility space at ground floor level should be provided for the provision and/or installation of relevant services as required.
- 1.7.4 The services are to be screened away from public view and should not be a hindrance to the aesthetics of the development.

- 1.7.5 The water quality should comply with the standards set forth by the Health Protection Agency (HPA) if proposed to use a private water supply.
- 1.7.6 In accordance with the EPA guidelines, it is required to have adequate storage of water (if possible, with integrated rainwater harvesting systems) within the development for firefighting and any other emergency usage.
- 1.7.7 Food & beverage outlets should adhere to all requirements set forth by the Food & Drug Authority relating to food storage/preparation/service & disposal.
- 1.7.8 An approved firefighting layout for the development should be obtained from Maldives National Defense Force (MNDF) Fire and Rescue Services.
- 1.7.9 The discharge of foul water should be to a sewer network approved by the relevant service provider.
- 1.7.10 The layout of each utility network within the development should generally be in accordance with the established practice of the relevant service provider.
- 1.7.11 The garbage collection area (away from common areas) with easy access should be provided at each floor level and a central collection area at the ground floor with ease of loading/unloading vehicular access.
- 1.7.12 A waste management plan is to be developed along with the waste management authority to minimize public intrusion and ease of access.
- 1.7.13 Any telecom-related infrastructure/equipment can be installed on the buildings with prior approval from this corporation.
- 1.7.14 A minimum space of 1 SQFT from any three corners of the building rooftop shall be allocated to this corporation for the installation of telecom poles.
- 1.7.15 A minimum space of 9 SQFT of the building rooftop shall be allocated to this corporation for the installation of a telecom outdoor cabinet rack.
- 1.7.16 A minimum space of 8 SQFT should be allocated within the equipment/server room for this corporation's equipment rack.





### 2. DESIGN GUIDELINES

#### **2.1 INTRODUCTION**

2.1.1 This section will comprise design controls and requirements imposed for this development.

#### 2.2 ACCESS & CIRCULATION

- 2.2.1 A sheltered, safe and convenient vehicular drop-off/pick-up area, with universal access should be provided to all dwellings, facilities & services within the plot.
- 2.2.2 Frontage of the site and pedestrian & vehicular access ways into the site should be designed & constructed by the developer. This includes but is not limited to the pathways, lighting, softscapes, hardscapes & urban furniture.
- 2.2.3 All circulation routes and entrances should be well defined and well lit. The entrance should be highlighted as well and should be welcoming for walk-in entrances.
- 2.2.4 An adequate number of elevators should be provided along with an elevator traffic analysis report justifying the number of elevators.
- 2.2.5 At least one elevator must be fire-rated and must be able to accommodate a stretcher.
- 2.2.6 An adequate number of staircases should be proposed based on the MNDF fire protection guidelines.
- 2.2.7 Demarcate and provide appropriate lighting on pedestrian routes.
- 2.2.8 Disability access should be integrated at all pedestrian and vehicular drop-off/pick-up points.
- 2.2.9 A safe accessibility provision with ease of circulation should be provided as much as possible to all types of users, particularly the elderly and physically impaired.
- 2.2.10 Universal access such as ramps must be provided within the whole premises where level changes exist.
- 2.2.11 Circulation through different spaces must be well planned for easy manoeuvrability, especially for people with limited mobility and people who use wheelchair.



- 2.2.12 Where stepped access is unavoidable especially at ground floor level, the steps should be designed as suitable for physically impaired persons or wheelchair users.
- 2.2.13 Ensure that all aspects of the building comply with the Maldives Disability Act.
- 2.2.14 If shared pathways (for vehicles and pedestrians) are to be provided within the development, appropriate markings should be used to indicate pedestrian prominence over vehicles.
- 2.2.15 Any corridor or walkway with one way and two-way traffic should have a minimum width of 1250mm.
- 2.2.16 Any slope provided for vehicular access should be between 1:8 to 1:12 and with a firm and even surface.
- 2.2.17 Any slope provided for pedestrian/PWD access should be between 1:10 to 1:12 with railings and a firm & even surface.
- 2.2.18 Vehicular pathways within the plot should be designed in a way that is safe, with minimum interruption to both pedestrian pathways and green verges within the plot and during ingress and egress.
- 2.2.19 Use scored, coloured, textured and/or similar paving that is distinguishable from the travel lane at the drop off area.
- 2.2.20 Illuminate all outdoor parking areas with illumination towards the paved areas only and not into any adjacent buildings.
- 2.2.21 Wherever parking is provided appropriate floor paint marking must be given.
- 2.2.22 A safe and convenient access and circulation for emergency vehicles is to be proposed in consideration to the surrounding roads and context.

# 2.3 OFFICE

- 2.3.1 The office entrance should be separate from the residential entrance.
- 2.3.2 Each office floor should accommodate a designated utility area.
- 2.3.3 Male, female, and universal standard disability access (PWD) toilets must be provided on the office floors of the development.
- 2.3.4 Minimum level of ventilation of the building should abide by the Malé planning guidelines.



Page **11** of **19** 



2.3.5 Lift lobbies and corridors should be designed to allow natural light and ventilation.

#### 2.4 RESIDENTIAL

- 2.4.1 All corridors within the building should have a minimum width of 1200mm
- 2.4.2 Main entrance of all residential units must have a minimum width of 900mm
- 2.4.3 The pedestrian approach towards the entrance of units should be wide enough for two-way traffic and the main entrance of the dwelling at a minimum width of 900mm.
- 2.4.4 Weather-resistant non-slip material should be provided where necessary.
- 2.4.5 Adequate lighting should be provided to all residential units.
- 2.4.6 Design and layout should make use of natural daylight as much as possible to encourage minimum use of electrical lighting.
- 2.4.7 Opening panels of windows, above ground floor level, should be at a minimum height of 1000mm above the internal floor finish level and any opening below 1000mm should be protected with a safety railing.
- 2.4.8 Private open spaces/balconies should have a minimum clear width of 1000mm.
- 2.4.9 Glazing used for doors and windows should be safe and with a nominal thickness proportionate to the area of the panel as per British Standard or equivalent.
- 2.4.10 Wherever a railing is provided, it should be safe for all occupants, especially for children, with a minimum distance of 125mm openings between the railing members where applicable.
- 2.4.11 Additional safety measures, to minimize the risk of falling over, should be taken if horizontal railings are to be provided.
- 2.4.12 Floor finishes in wet areas should be provided with slip-resistant surfaces.
- 2.4.13 Every dwelling should be connected to all necessary services networks.
- 2.4.14 Every dwelling should be provided with an adequate pressure of water for domestic use as per the service providers' requirements.
- 2.4.15 All units must have dedicated and adequate spaces/ledges for AC outdoor units, which must be properly screened from public view.

# 2.4.16 **2+1 Bedroom Apartment (2-bedrooms apartment with a maid room)**

2.4.16.1 Minimum area 1000 ft<sup>2</sup> / 92.90 m<sup>2</sup> (carpet area).

2.4.16.2 Space Allocation & Specifications:

# **Sitting Room**

- The minimum area for sitting/living shall be 130 SQFT (12.08 SQM).
- Minimum clear height (floor to ceiling height) for sitting/living area shall be 2.7 meters.

# Dining & Kitchen

- The minimum area shall be 140 ft<sup>2</sup> (13.01 m<sup>2</sup>).
- Minimum clear height (floor to ceiling height) for kitchen & dining area shall be minimum 2.7 meters from slab bottom to floor finish.

# Laundry

- Laundry/washing space shall be provided to accommodate 1 washing machine (0.36 SQM) & drying area with adequate sunlight.
- The minimum clear height (floor to ceiling height) shall be 2.7 meters.

# Balcony

- The minimum railing/parapet wall height shall be 1.2 meters.
- The minimum width of the balcony shall be 1 meter (1000 mm).

#### Bedroom

- The minimum size of the Master bedroom shall be 144 SQFT (14.86 SQM).
- The minimum size of the other bedroom shall be 120 SQFT (12.08 SQM).
- Minimum clear height (floor to ceiling) for all areas (except toilets) shall be 2.7 meters.



Page **13** of **19** 

# Toilets

- The minimum size of the master bedroom toilet shall be 32 SQFT (2.97 SQM).
- The minimum size of other bedroom toilets shall be 28 SQF (2.60 SQM).
- Minimum clear height (floor to ceiling height) for toilets shall be 2.4 meters.

## Maid Room

- Minimum room area 56 SQFT / 5.20 SQM.
- Minimum toilet area 24 SQFT / 2.23 SQM.

# 2.4.17 3+1 Bedroom Apartment (3-bedroom apartment with a maid room)

- 2.4.17.1 Minimum area 1300 ft<sup>2</sup> / 120.77 m<sup>2</sup> (carpet area).
- 2.4.17.2 Space Allocation & Specifications:

# **Sitting Room**

- The minimum area for sitting/living shall be 180 SQFT (14.86 SQM).
- Minimum clear height (Floor to ceiling height) for sitting/living area shall be 2.7 meters.

# Dining & Kitchen

- The minimum area shall be 190 ft<sup>2</sup> (15.79 m<sup>2</sup>).
- Minimum clear height (floor to ceiling height) for kitchen & dining area shall be minimum 2.7 meters from slab bottom to floor finish.

# Laundry

- Laundry/Washing space shall be provided to accommodate 1 washing machine (0.36 SQM) & drying area with adequate sunlight.
- The minimum clear height (floor to ceiling height) shall be 2.7 meters.



#### Balcony

- The minimum railing/ parapet wall height shall be 1.2 meters.
- The minimum width of the balcony shall be 1 meter (1000 mm).

#### Bedroom

- The minimum size of the Master bedroom shall be 144 SQFT (14.86 SQM).
- The minimum size of the other bedroom shall be 120 SQFT (12.08 SQM).
- Minimum clear height (Floor to ceiling) for all areas (except toilets) shall be 2.7 meters.

#### Toilets

- The minimum size of the master bedroom toilet shall be 32 SQFT (2.97 SQM).
- The minimum size of other bedroom toilets shall be 28 SQFT (2.60 SQM).
- Minimum clear height (floor to ceiling height) for toilets shall be 2.4 meter.

#### Maid Room

- Minimum room area 56 SQFT / 5.20 SQM.
- Minimum toilet area 24 SQFT / 2.23 SQM.

#### **2.5 AMENITIES**

- 2.5.1 24/7 security and concierge services should be provided
- 2.5.2 The spaces mentioned below should be provided within the building.
  - 2.5.2.1 Community room with minimum of 30-person capacity
  - 2.5.2.2 A fitness centre
  - 2.5.2.3 An outdoor swimming pool
  - 2.5.2.4 Children's play area



Page **15** of **19** 

#### 2.6 PWD ACCESSIBILITY

2.6.1 If the tenant requires the residential unit to be designed for PWD, then the following aspects should be included.

#### 2.6.2 Entrances

- 2.6.2.1 Easy accessibility between internal and external spaces, and between internal spaces, provides a safe transit point for people with limited mobility and people who use a wheelchair.
- 2.6.2.2 Guidelines to consider:
  - a) Entrance to apartment, common spaces, at least 1 apartment and en suite must be a minimum 850mm (clear).
  - b) Minimum 1500mm diameter circle should be given to allow for easy manoeuvrability.
  - c) Provide even, non-slip surfaces.
  - d) Provide ramped access for ease of dealing with more than one level and for easy entry from external to internal spaces.
  - e) Provide lighting for safety and security.
  - f) Install sounding devices, such as a doorbell, to identify visitors.

#### 2.6.3 Indoor Circulation

- 2.6.3.1 Circulation through different spaces must be well planned for easy manoeuvrability, especially for people with limited mobility and people who use a wheelchair.
- 2.6.3.2 Incorporate spaces wide enough for wheelchair access.
- 2.6.3.3 Ensure door handles are lever handles.

#### 2.6.4 **Bathrooms and toilets**

- 2.6.4.1 At least 1 en suite should be designed and furnished for maximum comfort and ease of use.
- 2.6.4.2 The en suite should be designed so that a clearance of 1500 mm diameter circle is given to allow for easy manoeuvrability.
- 2.6.4.3 The following aspects should be included in at least 1 bathroom of allocated PWD units.
  - a) Minimum 850 mm width door, preferably opening out or sliding.



- b) Sufficient space for people using wheelchairs or other assistive devices.
- c) Adequate handrails and grab bars to assist people to get to and from a wheelchair and to assist people with reduced strength.
- d) Security and privacy feature so users can easily close and lock the bathroom or toilet door.
- e) Toilets with a minimum dimension of 1.6m x 2.4m, or 2.0m x2.7m if a shower is included and with an in-swinging door.
- f) Toilets located against the wall diagonal from the entry door.
- g) Firmly fixed-grip rail next to the WC, 800 mm high.
- h) Accessories, such as mirrors and towel rails, 900 mm to 1.1meter high.
- i) Firmly fixed washbasin to the wall at a height of between 800 mm to 850 mm.
- j) Single-lever taps.
- k) Drop-down or removable shower seat in the shower.

# 2.6.5 Kitchens

- 2.6.5.1 Provide work surfaces at a comfortable height for people using wheelchairs.
- 2.6.5.2 Provide ease of access to the opening and closing of windows and doors.

# 2.6.6 Bedroom & living room

- 2.6.6.1 At least one bedroom should be designed and furnished for maximum comfort.
- 2.6.6.2 A clearance of 1500mm diameter circle must be provided to allow for easy manoeuvrability.
- 2.6.6.3 Entrance door should be a minimum 850mm (clear).
- 2.6.6.4 Provide lighting for safety and security.
- 2.6.7 Ensure that all aspect of the building complies with the Maldives Disability Act.



#### **2.7 STRUCTURAL AND CIVIL WORKS**

- 2.7.1 The designed lifespan of the main structure should be a minimum of 50 years.
- 2.7.2 The structural design must be done in accordance with British standards or any superseded European standard (Eurocode). The developer must include a local registered engineer during the design process and should get the drawings stamped by an accredited structural checker.
- 2.7.3 Necessary standards for construction to ensure the quality of workmanship and site safety during construction should be followed.
- 2.7.4 At the concept stage as a deliverable, the developer should propose a structural system/ material as well as the proposed methodology brief with the above-mentioned standards.

#### 2.8 PUBLIC OPEN SPACES

- 2.8.1 Public open spaces are defined as common spaces, such as but not limited to courtyards or terraces, within the building.
- 2.8.2 Accessways and public areas within the development shall be overlooked by dwellings or otherwise open to surveillance by residents.
- 2.8.3 Open space should generally be attractive and usable by different age groups. Undefined areas, badly shaped, fragmented or unusable land which are difficult to maintain should be avoided.
- 2.8.4 A children's play area is to be provided within the development.
- 2.8.5 If landscaping is provided, either soft or hard (or both) at common areas, materials with good resistance to vandalism, non-slip and low maintenance should generally be chosen.
- 2.8.6 Communal green space is to be provided within the development not less than the ratio of 1:1 of the building footprint.

#### 2.9 PRIVATE OPEN SPACES

- 2.9.1 Private spaces are defined as open spaces such as balconies or terraces only accessible through residential units.
- 2.9.2 All dwellings should be provided with private open space /balcony, adjacent to the main living area.





- 2.9.3 The private open space/balcony can be used as or together with a drying area which should be screened from public view.
- 2.9.4 Minimum size for private open space/balcony should be as given under section 2.4.16 2.4.17 of this guideline.

#### 2.10 GENERAL REQUIREMENTS

- 2.10.1 The ground floor level should accommodate a security post.
- 2.10.2 Suitable and adequate security measures should be taken to prevent unauthorized access to the development.
- 2.10.3 The design method to provide both aspects of natural lighting & ventilation should be taken into consideration when designing.
- 2.10.4 It is encouraged for the development to be aesthetically designed consisting of different environmentally sustainable elements.
- 2.10.5 The whole development should comply with the most recent guidelines set by relevant authorities of the government.

**NOTE:** In addition to this, please refer to the relevant guideline drawings.



#### ANNEX 1 - CUSTOMER CONSENT FORM

#### Customer consent form to undertake upgrades to apartments with basic finishing

**Purpose**: The purpose of this form is to give consent to the developer to undertake upgrades to basic finishing works of the apartments sold under high-end category of luxury residential developments

#### Development and Sale Agreement Number:

(this is the Development and Sale Right Agreement signed with Urbanco by Developer

Lot Number:	This is the development Lot number
Apartment Number:	The unit number given by the developer to the specific apartment
Type of Apartment:	Typology of apartment. Exp 3BR or 2BR
Apartment Size:	Apartment Size in Sq.ft
Base Price:	The base price should be as per the agreement Maximum price cap
Additional Cost:	The total cost of the requested upgrade. Details should be attached
Final Price:	The final price with the upgrade

#### **Developer Details:**

Name	
Registration Number:	
Address:	
Contact Number:	

#### **Customer Details:**

Name:	
ID number:	
Address:	
Contact Number:	

#### Declaration

I [Customer Name] [Customer ID] fully understand that I am entitled to purchase the aforementioned apartment at the base price of [base price MVR] as per the agreement [agreement number] signed between the developer [Name] and Urbanco. I take this upgrade at my own will, without duress of any kind and fully understand the increase in price due to it.

urbanco

51

urbanco

Customer Signatory (fingerprint/ signature/ Stamp) Developer Signatory (signature/ Stamp)

#### Attachments

- The complete list of the upgrade with cost details for each
- Details of basic finishing in the apartment
- A copy of the ID card of Customer



# urbanco